# Malaria Elimination in the People's Republic of China: Current Progress, Challenges, and Prospects

Shaosen Zhang, Li Zhang, Jun Feng, Jianhai Yin, Xinyu Feng, Zhigui Xia, Roger Frutos, Sylvie Manguin and Shuisen Zhou

Additional information is available at the end of the chapter

http://dx.doi.org/10.5772/intechopen.77282

#### Abstract

In China, the malaria elimination program was launched in 2010 with the objective to eliminate this disease by 2020. Large-scale malaria control and elimination actions have been conducted with significant success since inception of the nationwide program. The incidence of locally acquired malaria has declined sharply along with the concomitant decrease of malaria-endemic areas from 762 counties reporting malaria in 2010 to just two counties adjacent to border areas (Yunnan, China-Myanmar and Tibet, China-India) in 2016. In total, 1723 counties (79%) and 134 prefectures (52%) had completed the malaria elimination internal assessment by the end of 2016. The year 2017 was the first year without report of indigenous malaria cases throughout the country. Hence, this chapter is meant to share the lessons learned from malaria elimination in China benefiting countries on the way to malaria elimination.

Keywords: malaria elimination, China, surveillance and responses, 1-3-7 model

### 1. Introduction

Although significant progress on malaria control and elimination has been made worldwide, malaria remains a major public health threat to human beings. According to the World Malaria Report published by the World Health Organization (WHO), a total of 216 million malaria cases were reported worldwide with 445,000 deaths in 2016 [1]. These malaria cases were mainly reported from Africa (90%) and Southeast Asia (7%). With the available intervention tools, several countries have been certified to be malaria-free, and others are in the



Anopheles species/ taxa	Sibling species prevalent in the People's Republic of China	Species identification tools	Breeding habitats	Feeding behavior (peak biting activity)	Resting behavior	Insecticide susceptibility status	Distribution
Anopheles sinensis	I	Morphological characters	Rice field, canal, ditch, pond	Zoophily (first option) Anthropophily (second option)	Exophily	Resistance to organochlorine, Latitu dichloro-diphenyl-trichloroethane (DDT), 33°N and deltamethrin in some provinces	Latitude below 33°N
Anopheles minimus s.l.	Anopheles An. minimus, minimus s.1. An. harrisoni	Morphological characters; PCR	Heliophobic stream, canal, ditch, rice field	Zoophily/ anthropophily (reported only in Hainan Province)	Endophily	Endophily Sensitive to all insecticides used currently Latitude below $32.5^{\circ}N$	Latitude below 32.5°N
Anopheles lesteri	I	Morphological characters; PCR	Heliophobic, canal, Anthropophily ditch, rice field, filter well	Anthropophily	Endophily	Endophily Sensitive to all insecticides used currently Latitude 22°N-33°	Latitude 22°N~33°N
Anopheles dirus s.l.	An. dirus, An. baimaii	Morphological characters; PCR	Heliophobic, stream in forest, pit with water, footprint of cattle	Anthropophily	Exophily	Sensitive to all insecticides used currently Latitude below $$23^{\circ}N$$	Latitude below 23°N

 Table 1. Bionomical characteristics of malaria vectors in the People's Republic of China (reference [14]).

process of elimination in the foreseeable future [1]. Among others, within the broad objective of worldwide malaria elimination [2], 21 countries have the potential to eliminate malaria by 2020; these are marked as E-2020 countries by WHO [1]. Although some of E-2020 countries were moving forward to achieve elimination goals, 11¹ have reported an increase of indigenous malaria cases since 2015, and 5 countries² reported >100 cases in 2016 compared to 2015. World malaria elimination is currently at crossroads [3].

Among the E-2020 countries, China has made a significant progress on malaria elimination. Both the malaria-endemic territories and indigenous cases have decreased dramatically [4–6]. Furthermore, no indigenous cases were reported in China in 2017. Along with the decrease of indigenous malaria cases, the distribution of Plasmodium species associated to the reported malaria cases had changed as well. Only 2 Plasmodium species, i.e., Plasmodium falciparum and P. vivax, were present prior to the elimination program, but now all 4 human malaria parasites are encountered in China (i.e., P. falciparum, P. vivax, P. malariae, and P. ovale), as well as the simian species P. knowlesi [1, 7-12]. The predominant Anopheles vectors had also changed over the same period due to environmental changes and anti-malaria interventions. Prior to malaria elimination, 4 main species/complexes of vectors were recorded, i.e., Anopheles lesteri, An. dirus s.l., An. minimus s.l., and An. sinensis (Table 1). Currently, after 7 years of malaria elimination efforts, only 2 species/complexes are recorded to be prevalent, i.e., An. minimus s.l. (mainly An. minimus and An. harrisoni) and An. sinensis. Moreover, the geographic distribution range of An. sinensis has expanded and the proportion increased too [13–16]. Considering the progress of malaria elimination in China and the challenges still to be met, useful information has been generated which could be shared with the communities working on malaria elimination. This chapter is thus aiming at detailing the strategy of the Chinese national malaria elimination program, current progress, and lessons learned in defeating malaria.

# 2. Malaria elimination strategy in China

The national malaria elimination strategy was developed based on the malaria control situation and response to the Global Eradication of Malaria Initiative proposed by the United Nation Millennium Development Goals (MDGs) in September 2000 [5, 17, 18]. The overall strategy comprised specific objectives and key measures taking into account the different epidemiological contexts and diversity of malaria transmission models all over the country. The overall goals of malaria elimination in China were set to achieve zero indigenous cases in the country by 2015, leaving apart the border areas of Yunnan Province with Myanmar and Tibet Autonomous Region with India to achieve complete elimination in the country by 2020.

### 2.1. Intermediate objectives

The strategy and key measures for malaria elimination in China were developed in line with the WHO guidelines [19]. However, counties had variable endemicity based on which a classification

<sup>&</sup>lt;sup>1</sup>Botswana, Cabo Verde, South Africa, Swaziland, Costa Rica, Ecuador, El Salvador, Mexico, Saudi Arabia, Timor-Leste, Malaysia. <sup>2</sup>Botswana, South Africa, Swaziland, Ecuador, Saudi Arabia.

was established according to the different types of area and intensity of malaria transmission. According to the magnitude of transmission and incidence, all counties were classified into 4 types, including Type I, local transmission and incidence ≥1/10,000 over the past 3 years; Type II, local transmission and incidence <1/10,000 over the past 3 years; Type III, no indigenous cases reported over the past 3 years but still with risk of transmission; and Type IV, malaria-free [20]. The classification of malaria-endemic areas is presented in **Figure 1** [17, 20].

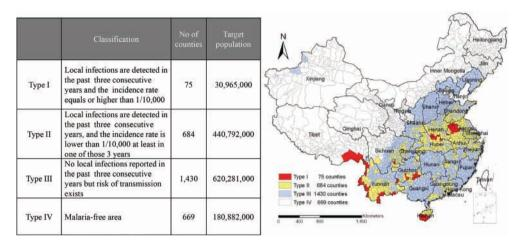


Figure 1. Stratification of malaria-endemic areas for data based on 2010 (references [5, 17]).

Several intermediate progress objectives were also set in a graduated way depending on the type of area. By 2015, (i) all Type III counties should achieve the objective of malaria elimination; (ii) at the same time, Types I and II counties, except Yunnan border counties, are expected to report zero indigenous malaria cases; (iii) the incidence of indigenous malaria cases in Type I counties located in the Yunnan border areas should be reduced to <1/10,000; (iv) it is expected that by 2017, no indigenous cases should be reported in the whole country; (v) by the year 2018, all Types I and II counties, except Yunnan border counties, must have fully achieved malaria elimination; and (vi) malaria elimination should be achieved all over the country by the year 2020.

### 2.2. Implementation requirements for malaria elimination

In order to achieve malaria elimination, specific requirements were assigned depending upon the type of county. The Type I counties should strengthen the management of infectious source and implement vector control measures to reduce the incidence of malaria. The Type II counties should eliminate the infectious source of malaria to interrupt local malaria transmission. The Type III counties should enhance the monitoring and disposition of the imported cases to prevent the secondary transmission. The Type IV counties should deal appropriately with imported cases. These requirements were also made flexible enough to be adjusted according to the control process and changes in the dynamics of the disease. These requirements were based on specific and standardized key measures [17].

### 2.2.1. Strengthening control and management of infectious sources

- Timely malaria case detection. Both public and private clinics and health facilities at all levels should take blood samples from patients including clinical diagnosed malaria cases, suspected malaria cases and febrile patients without confirmed origin of infection. Blood smear for microscopic tests or auxiliary detection using Rapid Diagnosis Test (RDT) kits should be carried out with blood samples. For RDT-positive samples, blood smears must be collected and kept for verification.
- Timely surveillance and response to all malaria cases [20, 21]
  - o Strengthening malaria case reporting. Public or private clinics and health facilities at all levels have the responsibility to report malaria cases within 24 hours (1 day) after diagnosis. This is a requirement from the law on the Prevention and Control of Infectious Diseases in the People's Republic of China (http://www.gov.cn/banshi/2005-08/01/content\_19107.htm).
  - Case verification. Centers for Disease Control and Prevention (CDCs) at the county level are made responsible for the verification of individual cases reported through the information system and for laboratory test assessment (RDT and microscope). Case investigation and verification are required to be accomplished within 3 days after reporting.
  - Management of malaria foci. CDCs at the county level are responsible for investigation on identified malaria foci and further disposal within 7 days after index case reporting. A reactive case detection must be carried out by collecting blood samples from inhabitants around the index case (fever displayed over the last 2 weeks). Collected blood samples must be analyzed by microscope or RDT. Meanwhile, vector control measures (i.e., indoor residual spraying (IRS)) must be implemented, and information materials for public awareness and health education must be provided to all families in different foci.

#### Treatment

- Full dose and whole medication<sup>3</sup> should be given to treat malaria patients according to the national guidelines. Public or private clinics and health facilities at all levels should treat all the detected malaria patients according to the national guidelines for anti-malarial drug use, issued by the Ministry of Health. All patients must be followed up across the whole course of treatment.
- o Anti-relapse treatment. In non-transmission malaria season, patients diagnosed with *vivax* malaria during the previous year must be given anti-relapse treatment.

### 2.2.2. Strengthening vector control

• Anti-mosquito interventions. During the malaria transmission season, it is encouraged to transform and improve the environment so as to reduce the number of breeding sites and

<sup>&</sup>lt;sup>3</sup>Whole medication refers to the 8-day treatment for vivax malaria with primaquine (total dose 180 mg over 8 days) and chloroquine (total dose 1200 mg over 3 days) as first-line drugs. Artemisinin combination therapy (ACT) was used as first-line treatment to treat uncomplicated falciparum malaria.

- decrease the density of mosquitoes in combination with the patriotic health movement<sup>4</sup> and new rural village development [22]. Measures of IRS and insecticide-treated net (ITN) are required to be applied in malaria foci.
- Strengthening personal protection. To prevent or minimize mosquito bites during the malaria transmission season, personal protective measures must be implemented such as repellents, mosquito-repellent incense, mosquito nets, wire mesh screening of doors and windows, etc.

### 2.2.3. Strengthening health education

- Strengthening people awareness. Mass media such as newspapers, radio, TV, and internet posts should cover "World Malaria Day and National Malaria Day" activities and implement various ways to widely broadcast knowledge on malaria and the malaria elimination policy to improve public awareness and motivate community participation in malaria control and elimination.
- Strengthening health education for primary and junior high school students. Education department should deploy and arrange the primary and junior high school health education. CDCs should strengthen the technical support to health education on malaria in these schools. Primary and junior high schools in Types I and II counties should keep malaria and malaria control awareness as a recurrent topic in regular health education courses or theme activities. They should encourage pupils to pass such awareness to their family members by the way of "child educate adult."
- Strengthening health education at the community level. In Types I and II counties, the local CDCs should organize and support malaria public awareness by the way of advertisements and regularly update posted news in hospital waiting rooms, community health service centers, rural hospitals, village clinics, and large construction sites. They should also develop awareness material in minority nations' language.

#### 2.2.4. Strengthening malaria control in mobile/migrant populations

• Strengthening the management of malaria among travelers. The Department of Health and Exit & Entry Administration should regularly release public information about the world malaria situation and related information inside the country. Tourism departments should release such information to tourists too. The Department of Tourism and Commerce has the obligation to aid the Department of Health in providing information to people traveling to malaria-endemic areas, as well as track information on malaria patients. Mechanism for shared information should be established among different sectors. This cross sector mechanism is responsible for increasing the anti-malaria public awareness, for providing consultation services to cross-border populations, for screening individuals with fever who have been traveling to malaria-endemic areas, and for reporting the detected malaria cases.

<sup>&</sup>lt;sup>4</sup>The patriotic health movement is referring to a community-based health movement focusing on cleaning, pest control, environment reforming, and other health-related activities, with the aim of preventing infectious diseases.

• Strengthening malaria control and prevention among expatriates. China is involved in many large construction projects in malaria epidemic areas in different countries, e.g., Ethiopia and Zambia in Africa, Myanmar and Indonesia in Southeast Asia. Some of the projects like road, railway, or dam constructions involve high malaria risk exposure. CDCs provide appropriate information and training to the personnel employed in these projects before expatriates' deployment. The management and registration of malaria cases among expatriates are conducted locally in coordination with health agencies and CDCs. Public security departments provide assistance to investigate malaria cases among expatriates as requested by the Department of Health.

### 2.2.5. Improving malaria surveillance

- Strengthening capacity building for malaria diagnosis. The National Institute of Parasitic Diseases, China CDC is responsible for managing national malaria diagnosis reference laboratory. Its mandate is to provide a final laboratory confirmation and identify the source of any malaria case. Reference laboratories at all levels should regularly assess the skills of test and conduct quality control to ensure operation of the laboratory network.
- Malaria surveillance in the post-elimination stage. The status of malaria-free area must be
  maintained in counties having achieved malaria elimination, as well as in previously nonendemic provinces. This must be done through regular training of the medical personnel
  in malaria diagnosis and treatment. Prevention of re-establishment of malaria transmission
  is also required and must be conducted by intensifying the monitoring of imported cases.

# 3. Progress on malaria elimination in China

### 3.1. Status after seven years of implementation of malaria elimination program

A total of 28,886 malaria cases were reported in Mainland China (excluding Hong Kong, Macau, and Taiwan) from 2010 to 2016 (**Table 2**) [9, 10, 23–26]. During this period, indigenous cases, as well as the number of areas with local transmission, were substantially reduced. There were 40 indigenous cases reported from 10 counties in 2015, a decrease of 99.06% from 2010. By 2015, all Type III counties had achieved malaria elimination goals (no occurrence of indigenous cases for at least 3 consecutive years). Except for border counties in Yunnan, 96.43% (54/56) of the Type I counties reported no indigenous case over the same period. The malaria incidence in 19 Type I counties in Yunnan border area was lower than 10/100,000. All positive cases were reported through the China Information System for Disease Control and Prevention (CISDCP). The increase in incidence and number of detected cases after 6 years of implementation of the malaria elimination program was linked to the large number of imported cases, while the number of indigenous cases was reduced by 99.93% between 2010 and 2016 (**Table 2**) [8, 27–30]. The number of provinces with imported cases increased from 22 in 2010 to 30 (all the provinces in Mainland China except Tibet) in 2015. A total of 3318 imported cases were reported in 2016 (**Table 2**). The top 5 countries of origin of the imported cases were Myanmar (15.9%), Angola (12.5%), Nigeria (7.7%), Equatorial Guinea (7.5%),

Year	Total	Local cases					Imported cases	ases						No. of
	reported cases	Clinical diagnosis	P. vivax	P. falciparum	Mix	Subtotal	Clinical diagnosis	P. vivax	P. falciparum	P. P. malariae ovale	P. ovale	Mix	Subtotal	death-
2010	7855	0	4165	26	0	4262	NA*	NA	1161	NA	NA	NA	3593	19
2011	4498	364	885	56	3	1308	372	1253	1468	62**	0	35	3190	33
2012	2718	32	228	16	D.	281	35	006	1403	**09	0	39	2437	15
2013	4128	9	73	6	0	92	29	859	2899	51	133	65	4036	23
2014	3078	S	45	9	0	56	20	262	1876	52	232	44	3022	25
2015	3288	1	38	1	0	40	22	840	1991	26	272	47	3248	20
2016	3321	0	3	0	0	3	15	602	2158	64	311	61	3318	15

 $\textbf{Table 2.} \ Malaria-attributable \ morbidity \ in \ the \ People's \ Republic \ of \ China \ during \ 2010-2016^{\circ}.$ 

\*\*Before 2013, the data recorded in the annual reporting system did not separate P. malariae and P. ovale.

\*NA indicates that data were not available in the annual reporting system.

and Cameroon (7.1%). In response to the increasing risk from imported cases, joint coordination and transfer of information were established among different agencies, in particular between China CDC and port quarantines. The latter are responsible for frontline screening and detection providing timely reports of positive cases. Clinics and hospitals are in charge of case treatment, while CDCs must follow up all the reported cases and carry out the individual case investigation. A successful example of such organization is given by the Shanglin County, Guangxi [31], for reporting 1,052 imported malaria cases in 2013, all of which were successfully treated and no death cases occurred. Furthermore, although *Anopheles* mosquitoes were present [14], no secondary transmission occurred.

Along the border between China and countries of the Greater Mekong Subregion (GMS) (Myanmar, Lao PDR, and Vietnam), 3 frontline barriers were established jointly by CDCs and port quarantines [32]. These 3 barriers consisted of (i) a strengthened health system in all 25 border counties with a capacity to immediate and comprehensive response to each malaria case (first line), (ii) establishment of 68 malaria service points at the border to provide consultation and screening to the migrant/mobile population (MMP) (second line), and (iii) a coordination process for response to malaria along the international borders between China, Myanmar, Lao PDR, and Vietnam covering 42 border counties (20 in Yunnan and 22 in the 3 other countries).

The main risks clearly identified after implementation of the national malaria elimination program were re-introduction through imported cases and the associated secondary transmission by local malaria vectors. Sustainable vector control is therefore essential. With the support from the national malaria surveillance system and national malaria diagnosis reference laboratory network, all the confirmed malaria cases were examined, including a total number of 2,215 foci investigated within 7 days after case detection and verification (Table 3). Long-lasting insecticidal net (LLIN) or ITN was delivered to the communities with high malaria incidence and presence of highly efficient malaria vectors, such as *Anopheles dirus* s.l. or Anopheles minimus s.l. [14]. IRS was carried out in active malaria foci (the definition of active foci is given in Ref. [19, 33]). In 2015, a total number of 29,611 LLIN/ITN were delivered, and 1,697,188 persons were protected by IRS in response to malaria foci (Table 4). Another key element in the protection of people against imported malaria was the training and education of the personnel. Annual joint health training workshops were carried out by the Departments of Health, Education, and Inspection and Quarantine on the National Malaria Day (April 26th) since 2008. Altogether, 74.9 million educational documents were delivered during workshops from 2010 to 2015 (Table 5). To these, one must add all posters and flyers delivered through port quarantines. Capacity building for health professional personnel corresponded to 464,500 working days in CDCs; 848,764 working days for clinical doctors; and 186,368 working days for microscopists during 2010-2015 (Table 5). With respect to port quarantines, 16,141 working days of training were accomplished with a malaria awareness rate of 100%.

A key issue in successful implementation of a program relies on the governmental commitment and support for sustained allocation of resources. The government at all levels has adopted malaria elimination as a component of the socioeconomic strategy. A national action plan for malaria elimination was issued jointly by 13 ministries in 2010 with clear goals and strategy, followed by a sustainable budget plan to ensure the financial support for malaria elimination. As a

Province	Cases repo	orted within 24	1 h	Case investigat	ion within 3 days	Number of foci
	Total reported cases	Reported cases within 24 h	Proportion of reported cases	Investigated cases within 3 days	Proportion of investigated cases	investigated and disposed within 7 days
Beijing	89	89	100%	89	100%	0
Tianjin	17	17	100%	17	100%	0
Hebei	44	44	100%	44	100%	21
Shanxi	12	12	100%	12	100%	15
Inner Mongolia	6	6	100%	1	16.67%	0
Liaoning	65	65	100%	65	100%	62
Jilin	21	21	100%	21	100%	0
Heilongjiang	8	8	100%	8	100%	0
Shanghai	42	42	100%	42	100%	29
Jiangsu	408	408	100%	408	100%	408
Zhejiang	195	195	100%	195	100%	160
Anhui	129	129	100%	129	100%	117
Fujian	94	94	100%	94	100%	12
Jiangxi	52	52	100%	52	100%	43
Shandong	219	219	100%	217	99.09%	199
Henan	185	185	100%	184	99.46%	180
Hubei	125	125	100%	122	97.60%	12
Hunan	129	129	100%	128	99.22%	46
Guangdong	155	155	100%	144	92.90%	1
Guangxi	236	236	100%	236	100%	33
Hainan	14	14	100%	14	100%	12
Chongqing	33	33	100%	31	93.94%	26
Sichuan	294	294	100%	292	99.32%	272
Guizhou	17	17	100%	17	100%	0
Yunnan	622	622	100%	618	99.36%	481
Tibet	8	8	100%	8	100%	0
Shaanxi	81	81	100%	81	100%	80
Gansu	22	22	100%	21	95.45%	6
Qinghai	1	1	100%	0	0	0
Ningxia	6	6	100%	6	100%	0
Xinjiang	4	4	100%	4	100%	0
Total	3333	3333	100%	3300	99.01%	2215

<sup>\*1-3-7</sup> model is referring to case reported within 1 day (24 hours), case verification and investigation within 3 days, and foci investigation and disposal within 7 days. This is summarized as work model for malaria surveillance and response for malaria elimination program [20, 21].

**Table 3.** Progress indicators of 1-3-7\* model in 2015.

Province	Number of delivered LLIN/ITN	Number of people protected by IRS/house*
Beijing	0	0
Tianjin	0	0
Hebei	6	353
Shanxi	0	188
Inner Mongolia	0	0
Liaoning	0	1120
Jilin	0	0
Heilongjiang	0	0
Shanghai	0	301
Jiangsu	0	7299
Zhejiang	0	1850
Anhui	207	1094
Fujian	180	535
Jiangxi	0	11,142
Shandong	0	336
Henan	2096	17,814
Hubei	79	918
Hunan	4	408
Guangdong	1552	1,327,650
Guangxi	10	1961
Hainan	6910	20,106
Chongqing	2	45,280
Sichuan	7	11,248
Guizhou	7418	12,771
Yunnan	628	229,535
Tibet	10,000	1537
Shaanxi	512	3546
Gansu	0	196
Qinghai	0	0
Ningxia	0	0
Xinjiang	0	0
Total	29,611	1,697,188

\*Vector control measures mainly implemented in malaria foci for targeting population at risk.

Table 4. Progress indicators of vector control measures in 2015.

key player in malaria elimination in the central government, the National Health Commission (NHC, previously known as the Ministry of Health before 2011 and National Health and Family Planning Commission during 2011–2018) has established a multidisciplinary technical committee

Province	Number of trained	people (person/time)		Number of delivered health education materials
	Malaria health workers	Clinical doctors	Microscopists	
Beijing	208	0	176	185,000
Tianjin	240	300	300	25,700
Hebei	41,499	95,926	10,652	3,064,121
Shanxi	596	0	871	57,000
Inner Mongolia	204	408	204	3200
Liaoning	7554	88,609	5835	143,600
Jilin	226	0	226	4000
Heilongjiang	0	0	0	0
Shanghai	21,516	48,584	9377	1,246,268
Jiangsu	26,415	23,963	16,468	7,365,562
Zhejiang	11,447	19,304	8749	1,676,164
Anhui	59,229	42,417	18,671	14,323,973
Fujian	7653	8777	3095	556,489
Jiangxi	12,696	24,829	9272	1,621,293
Shandong	34,624	56,382	15,494	7,040,504
Henan	62,005	183,085	19,486	7,968,270
Hubei	27,199	38,291	10,062	4,078,954
Hunan	22,018	46,761	11,666	4,722,609
Guangdong	737	375	1008	429,401
Guangxi	23,682	57,461	10,914	4,505,439
Hainan	10,838	5288	2607	2,058,430
Chongqing	1027	0	235	0
Sichuan	1900	0	825	372,200
Guizhou	21,643	28,120	8827	3,342,021
Yunnan	28,962	35,103	7479	4,200,909
Tibet	_	_	_	_
Shaanxi	21,951	34,313	10,970	3,615,648
Gansu	12,851	9136	2178	1,631,944
Qinghai	_	_	_	_
Ningxia	469	0	144	0
Xinjiang	5111	1332	577	670,755
Total	464,500	848,764	186,368	74,909,454

 Table 5. Progress indicators of health education and capacity building during 2010–2015.

comprising malaria experts, i.e., epidemiologists, entomologists, clinical doctors, parasitologists, program managers, *etc*. With the support of this committee, NHC has issued a series of guidelines and standards adapting and updating the WHO guidelines [2, 19, 33, 34], such as technical guidelines for malaria elimination, malaria treatment and anti-malarial drug use, standards for malaria control and elimination, and malaria diagnosis, to cite a few [18].

### 3.2. Successful implementation

A working model, named 1-3-7, for malaria surveillance and response was implemented as a national malaria program. The definition of "1-3-7" is as follow:

• "1," within 1 day (24 hours): all malaria cases must be reported to the Chinese Information System for Disease Control and Prevention (CISDCP), an internet-based reporting system. The case information will be notified through a four-level system "county→ prefecture→ province→ national." The response at different levels is implemented according to national guidelines. Malaria is classified as a category B notifiable infectious disease, and case reporting through CISDCP has been implemented since 2004 [35]. All private and public registered clinics and hospitals must report malaria cases through CISDCP after diagnosis. CDCs are the key operators of CISDCP (Figure 2). This ensures that malaria case information is timely transmitted from bottom to top.

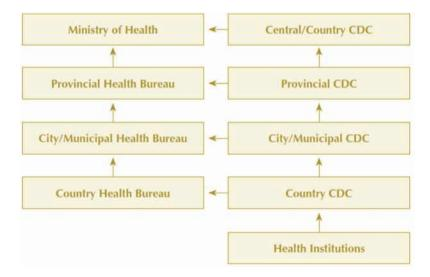


Figure 2. Vertical reporting structure of the China information system for disease control and prevention (CISDCP) (CDC, Centers for Disease Control and Prevention).

• "3," within 3 days: all the reported malaria cases should be confirmed and visited by CDCs' staffs at the county level to verify the infectious origin of the cases (whether imported or locally acquired). Meanwhile, blood samples of patients are taken and sent to the reference laboratory for further verification.

"7," within 7 days: the outbreak focus should be investigated, and vector control and health
promotion measures must be implemented. Vector control measures need to be conducted
in active foci only, which are considered to have potential risk of onward transmission.
The scope of investigation is the household of the reported patient and neighboring households. However, it can be expanded, if necessary.

Following the implementation of this 1-3-7 model, local malaria transmission was interrupted effectively in most parts of China, which accelerated the malaria elimination process [20, 21, 36]. Based on this success, the 1-3-7 model was recommended by WHO as an example for malaria surveillance model at elimination stage, in "Strategy for malaria elimination in the Greater Mekong Subregion: 2015-2030" and "Malaria surveillance, monitoring & evaluation: a reference manual" [37, 38].

However, the 1-3-7 strategy is not sufficient to successfully achieve malaria elimination. Other aspects must be considered. **The first aspect** to consider is the establishment of a network of malaria surveillance and diagnosis reference laboratories. After the launch of the malaria elimination program in 2010, and following the suggestions from the WHO guidelines [2, 19, 33, 34], a network for malaria diagnosis reference labs was gradually established [39]. By 2015, 23 provinces were enrolled into the National Reference Laboratory Network (NRLN). Laboratories at all levels worked together to ensure the quality of malaria diagnosis all over the country in a bottom-up approach (**Figure 3**) [39]. **Another key aspect** to consider is the involvement of communities. The community level is essential for a successful implementation. In addition to cross sector coordination, information was shared with different subnational divisions and in particular the community level. This is especially important when managing malaria cases among

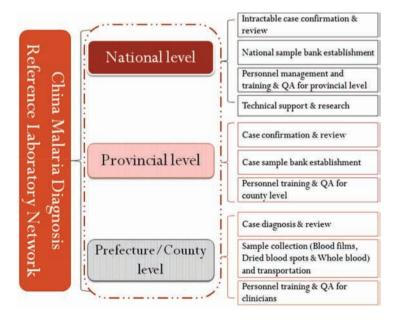
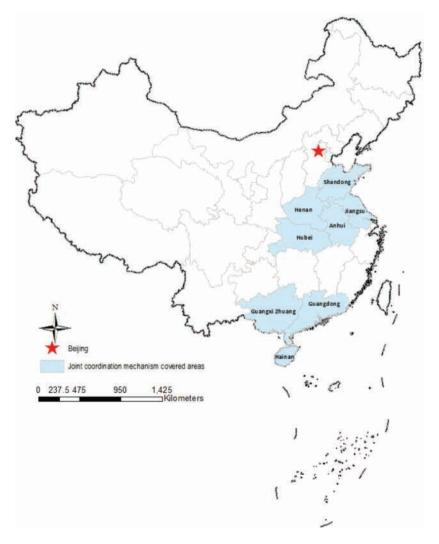


Figure 3. Structure of the National Reference Laboratory Network (QA, quality assurance).

mobile/migrant populations. Five provinces in Central China, i.e., Jiangsu, Shandong, Henan, Anhui, and Hubei, and 3 provinces in Southern China, i.e., Guangdong, Guangxi, and Hainan, coordinated their actions at all levels (Figure 4). This joint coordination efficiently contributed to control malaria outbreaks and reduce malaria incidence [40, 41]. The last aspect to be considered is international collaboration. Malaria elimination cannot be achieved through the efforts of few countries only. It must be a general and coordinated international effort. In this respect, China has received support from international agencies such as WHO and Global Fund to Fight AIDS, Tuberculosis and Malaria (GFATM) to conduct this international collaboration [42]. At the same time, China developed international collaborations with African and GMS countries to implement a coordinated strategy for controlling and eliminating malaria [43, 44], and Chinese



**Figure 4.** Cross province coordination mechanism for malaria control based on national mechanisms established since the 1950s–1970s. At that time, few population movements were occurring in the Yunnan Province.

students are being trained in Europe on molecular approaches applied on *Anopheles* mosquitoes [13–15]. These international collaborations on malaria and vector control toward elimination provided strong support to reduce malaria incidence in China and will be the basis for sustaining malaria elimination efforts.

### 4. Gaps and challenges

Although the malaria elimination program has made significant progress in China, there are still challenges. The main challenge is to accomplish malaria elimination along border areas. China is sharing 4060 km long international borders with GMS countries. These borders are devoid of natural barriers and porous, permitting population movement and facilitating cross border malaria transmission. The China-Myanmar border is particularly difficult to access for healthcare services due to ongoing armed conflict on the Myanmar side of the border resulting in proliferation of disease vectors and uninterrupted disease transmission [13, 15, 32, 45-48]. A related challenge is the prevention of re-introduction and re-establishment of malaria considered as a real threat to malaria elimination [2, 33, 34, 37]. Surveillance is highly recommended as a key intervention in the post-malaria elimination stage. However, decisive and rapid response to imported malaria is vital to prevent re-introduction and sustain malaria elimination [11, 27, 29, 49-53]. A shift from community to hospitals at the county and higher level for primary diagnosis was also recorded [8, 27], indicative of a more active role of the main city airports as ports of entry. In addition, owing to the sharp decrease of indigenous cases, it becomes difficult to maintain the capacity of intervention and proper training at the local level. Novel and innovative capacity building and training modules must thus be developed for both clinicians and CDC staffs.

# 5. Perspectives

The main objective in China with respect to malaria will be focused on how to sustain malaria elimination and prevent transmission re-establishment in accordance with the WHO's newly updated guidelines [33]. This requires a specific and sustainable investment even at post-elimination stage. Malaria is on the list of the "Health China 2030" blueprint issued by the State Council of China in 2016. This will ensure the required sustainable investment. Following this blueprint, a series of technical guidelines for malaria surveillance and response at post-elimination stage, as well as protocols for preventing malaria transmission re-establishment, are under development for short release. Meanwhile, mechanisms for maintaining anti-malaria capacity in health system are implemented. A National Technical Competition for Parasitic Disease Diagnosis and Test is organized annually for health workers from clinical agencies and CDCs [54]. This competition is an efficient way to maintain awareness and efficiency in malaria detection within the health system and prevent erosion of capacity along with malaria elimination. However, malaria elimination is primarily an international endeavor. Broad engagement and sustained investments are needed with support from multiple international partners [55-57]. In 2013, Chinese President Xi Jinping proposed the "One Belt and One Road Initiatives" to the world for international cooperation and development. Cooperation in health is one of the key components as it relates to the mutual benefits. China has already been actively involved

in global health governance [58], but a higher level of involvement is now expected, and the Chinese experience in malaria elimination will definitely be put at use within the "One Belt and One Road Initiative" [59]. Several platforms are currently under development, such as the Malaria Elimination Network in Lancang-Mekong Region (MENLMR) and the China-Africa Cooperation Program. Both GMS and sub-Saharan Africa are strongly affected by malaria, including drug resistance [60-62], high disease burden [1], and low level of resources [1, 3, 34]. They are thus primary targets for focused interventions enabling malaria elimination. Furthermore, these countries are experiencing innumerable challenges to achieve their planned malaria elimination program and in dire need of international support to bridge the funding gap [1-3, 37]. Although China has applied a successful model and did significant progress on malaria elimination, the Chinese model and experience cannot directly be implemented in these countries. Evaluation and field tests are needed as preliminary steps for operational feasibility. Pilot areas have been identified, and demonstrative projects have been therefore launched jointly by China and the targeted countries to assess the level of feasibility. These preliminary projects will provide evidence-based suggestions to develop a suitable strategy and model for each country to realize the ultimate goal of malaria elimination.

### 6. Conclusions

China has made substantial progress on malaria elimination and is on the way to achieve the elimination goal on time by 2020. The lessons drawn based on experiences in China will make a good reference for the countries aiming at malaria elimination. Challenges identified in the malaria elimination process in China might help other countries formulating appropriate strategies in time and place. International collaboration is strongly advocated to achieve the global issue to eliminate the most important infectious disease of the current times.

# Acknowledgements

All the staffs in 31 provincial CDCs who have provided support to the data collection are acknowledged. This study was supported by TDR training grant (B40084).

### Conflict of interest

The authors declare jointly that there is no conflict of interest.

### Acronyms

ACT Artemisinin combination therapy

CDC Centers for Disease Control and Prevention

CISDCP China Information System for Disease Control and Prevention

DDT Dichlorodiphenyltrichloroethane

E-2020 In 2016, the WHO identified 21 countries with the potential to eliminate

malaria by the year 2020. These countries were known as "E-2020 countries

GFATM Global Fund to Fight AIDS, Tuberculosis and Malaria

GMS Greater Mekong Subregion
IRS Indoor residual spraying
ITN Insecticide-treated net

LLIN Long-lasting insecticidal net

MENLMR Malaria Elimination Network in Lancang-Mekong Region

MDGs UN Millennium Development Goals

MMP Mobile and migrant population

NHC National Health Commission

NRLN National Reference Laboratory Network

QA Quality assurance RDT Rapid diagnosis test

TDR Special Programme for Research and Training in Tropical Diseases

WHO World Health Organization

### **Author details**

Shaosen Zhang<sup>1,2,3,4,5,6,7,8</sup>, Li Zhang<sup>1,2,3,4,5</sup>, Jun Feng<sup>1,2,3,4,5</sup>, Jianhai Yin<sup>1,2,3,4,5</sup>, Xinyu Feng<sup>1,2,3,4,5</sup>, Zhigui Xia<sup>1,2,3,4,5</sup>, Roger Frutos<sup>6,7</sup>, Sylvie Manguin<sup>8</sup> and Shuisen Zhou<sup>1,2,3,4,5\*</sup>

- 1 National Institute of Parasitic Diseases, Chinese Center for Disease Control and Prevention (China CDC), Shanghai, China
- 2 National Center for Tropical Diseases Research, Shanghai, China
- 3 Key Laboratory of Parasite and Vector Biology, Ministry of Health, Shanghai, China
- 4 National Center for International Research on Tropical Diseases, Ministry of Science and Technology, Shanghai, China
- 5 WHO Collaborating Center for Tropical Diseases, Shanghai, China
- 6 IES, University Montpellier, CNRS, Montpellier, France
- 7 Cirad, UMR 17, Intertryp, Campus international de Baillarguet, Montpellier, France
- 8 HSM, IRD, CNRS, Univ. Montpellier, Montpellier, France

<sup>\*</sup>Address all correspondence to: shuisenzhou@126.com

### References

- [1] WHO. World Malaria Report. Geneva, Switzerland: World Health Organization; 2017. p. 196
- [2] WHO. Global Technical Strategy for Malaria 2016-2030. Geneva, Switzerland: World Health Organization; 2015
- [3] Alonso P, Noor AM. The global fight against malaria is at crossroads. Lancet. 2017; 390(10112):2532
- [4] Zhou XN, Xia ZG, Wang RB, Qian YJ, Zhou SS, Utzinger J, Tanner M, Kramer R, Yang WZ. Feasibility and roadmap analysis for malaria elimination in China. Advances in Parasitology. 2014;86:21-46
- [5] Yin JH, Zhou SS, Xia ZG, Wang RB, Qian YJ, Yang WZ, Zhou XN. Historical patterns of malaria transmission in China. Advances in Parasitology. 2014;86:1-19
- [6] Hu T, Liu YB, Zhang SS, Xia ZG, Zhou SS, Yan J, Cao J, Feng ZC. Shrinking the malaria map in China: Measuring the progress of the National Malaria Elimination Programme. Infectious Diseases of Poverty. 2016;5(1):52
- [7] WHO. World Malaria Report 2016. Geneva, Switzerland; 2016. p. 186
- [8] Feng J, Zhang L, Zhang SS, Xia ZG, Zhou SS. Malaria epidemiological characteristics in China, 2005-2015. China Tropical Medicine. 2017;17(4):325-335
- [9] Zhang L, Feng J, Zhang SS, Xia ZG, Zhou SS. Malaria situation in the People's Republic of China in 2015. Chinese Journal of Parasitology and Parasitic Diseases. 2016;34(6): 477-481
- [10] Zhang L, Zhou SS, Feng J, Fang W, Xia ZG. Malaria situation in the People's republic of China in 2014. Chinese Journal of Parasitology & Parasitic Diseases. 2015;33(5):319-326
- [11] Feng J, Xiao H, Zhang L, Yan H, Feng X, Fang W, Xia Z. The *Plasmodium vivax* in China: Decreased in local cases but increased imported cases from Southeast Asia and Africa. Scientific Reports. 2015;5:8847
- [12] Feng J, Xiao H, Xia Z, Zhang L, Xiao N. Analysis of malaria epidemiological characteristics in the People's Republic of China, 2004-2013. The American Journal of Tropical Medicine and Hygiene. 2015;93(2):293-299
- [13] Zhang SS, Zhou SS, Zhou ZB, Wang XZ, Jiang WK, Shi WQ, Yang YH, Yin SQ, Li XS, Wang JZ, Li SG, Zhang Y, Zhou XN. Investigation on population density and bionomics of *Anopheles minimus* in China-Myanmar border areas Yunnan province, P.R. China. Chinese Journal of Vector Biology and Control. 2017;28(3):216-219,254
- [14] Zhang SS, Guo SH, Feng XY, Afelt A, Frutos R, Zhou SS, Manguin S. Anopheles vectors in mainland China while approaching malaria elimination. Trends in Parasitology. 2017; 33(11):889-900

- [15] Chen T, Zhang SS, Zhou SS, Wang X, Luo C, Zeng X, Guo X, Lin Z, Tu H, Sun X, Zhou H. Receptivity to malaria in the China-Myanmar border in Yingjiang County, Yunnan Province, China. Malaria Journal. 2017;16(1):478
- [16] Feng X, Zhang S, Huang F, Zhang L, Feng J, Xia Z, Zhou H, Hu W, Zhou S. Biology, bionomics and molecular biology of Anopheles sinensis Wiedemann 1828 (Diptera: Culicidae), main malaria vector in China. Frontiers in Microbiology. 2017;8:1473
- [17] China Ministry of Health. Action Plan of China Malaria Elimination (2010-2020). Beijing: Ministry of Health and other 12 Ministries in P.R. China; 2010
- [18] Tang LH, Gao Q. Malaria Control and Elimination in China. 1st ed. Shanghai: Shanghai Scientific & Technical Publishers; 2013. p. 197
- [19] WHO. Malaria Elimination. A Field Manual for Low and Moderate Endemic Countries. Geneva, Switzerland: World Health Organization; 2007
- [20] Zhou SS, Zhang SS, Zhang L, Rietveld AE, Ramsay AR, Zachariah R, Bissell K, Van den Bergh R, Xia ZG, Zhou XN, Cibulskis RE. China's 1-3-7 surveillance and response strategy for malaria elimination: Is case reporting, investigation and foci response happening according to plan? Infectious Diseases of Poverty. 2015;4:55
- [21] Cao J, Sturrock HJ, Cotter C, Zhou S, Zhou H, Liu Y, Tang L, Gosling RD, Feachem RG, Gao Q. Communicating and monitoring surveillance and response activities for malaria elimination: China's "1-3-7" strategy. PLoS Medicine. 2014;11(5):e1001642
- [22] Bu L. Anti-Malaria Campaigns and the Socialist Reconstruction of China. 1950-1980; 2014
- [23] Zhang L, Feng J, Xia ZG. Malaria situation in the People's Republic of China in 2013. Chinese Journal of Parasitology and Parasitic Diseases. 2014;32(6):407-413
- [24] Xia ZG, Feng J, Zhou SS. Malaria situation in the People's Republic of China in 2012. Chinese Journal of Parasitology and Parasitic Diseases. 2013;31(6):413-418
- [25] Xia ZG, Yang MN, Zhou SS. Malaria situation in the People's Republic of China in 2011. Chinese Journal of Parasitology and Parasitic Diseases. 2012;30(6):419-422
- [26] Zhou SS, Wang Y, Li Y. Malaria situation in the People's Republic of China in 2010. Chinese Journal of Parasitology and Parasitic Diseases. 2011;29(6):401-403
- [27] Zhou S, Li Z, Cotter C, Zheng C, Zhang Q, Li H, Zhou S, Zhou X, Yu H, Yang W. Trends of imported malaria in China 2010-2014: Analysis of surveillance data. Malaria Journal. 2016;15:39
- [28] Li Z, Zhang Q, Zheng C, Zhou S, Sun J, Zhang Z, Geng Q, Zhang H, Wang L, Lai S, Hu W, Clements AC, Zhou XN, Yang W. Epidemiologic features of overseas imported malaria in the People's Republic of China. Malaria Journal. 2016;15:141
- [29] Wang D, Li S, Cheng Z, Xiao N, Cotter C, Hwang J, Li X, Yin S, Wang J, Bai L, Zheng Z, Wang S. Transmission risk from imported Plasmodium vivax malaria in the China-Myanmar border region. Emerging Infectious Diseases. 2015;21(10):1861-1864

- [30] Yin JH, Yang MN, Zhou SS, Wang Y, Feng J, Xia ZG. Changing malaria transmission and implications in China towards National Malaria Elimination Programme between 2010 and 2012. PLoS One. 2013;8(9):e74228
- [31] Li Z, Yang Y, Xiao N, Zhou S, Lin K, Wang D, Zhang Q, Jiang W, Li M, Feng X, Yu J, Ren X, Lai S, Sun J, Fang Z, Hu W, Clements AC, Zhou X, Yu H, Yang W. Malaria imported from Ghana by returning gold miners, China, 2013. Emerging Infectious Diseases. 2015; 21(5):864-867
- [32] Yang HL, Xiao N, Yang YM, Xu JW. Challenges, opportunities and strategies of malaria elimination along China-Myanmar and China- Laos border. China Tropical Medicine. 2017;17(4):321-335
- [33] WHO. A Framework for Malaria Elimination. Geneva, Switzerland: World Health Organization; 2017
- [34] WHO. Eliminating Malaria. Geneva, Switzerland: World Health Organization; 2016
- [35] Wang L, Wang Y, Jin S, Wu Z, Chin DP, Koplan JP, Wilson ME. Emergence and control of infectious diseases in China. Lancet. 2008;372(9649):1598
- [36] Lu G, Liu Y, Beiersmann C, Feng Y, Cao J, Muller O. Challenges in and lessons learned during the implementation of the 1-3-7 malaria surveillance and response strategy in China: A qualitative study. Infectious Diseases of Poverty. 2016;5(1):94
- [37] WHO. Strategy for Malaria Elimination in the Greater Mekong Subregion: 2015-2030. Geneva, Switzerland: World Health Organization; 2015
- [38] WHO. Malaria surveillance, Monitoring & Evaluation: A Reference Manual. Geneva, Switzerland: World Health Organization; 2018
- [39] Yin JH, Yan H, Huang F, Li M, Xiao HH, Zhou SS, Xia ZG. Establishing a China malaria diagnosis reference laboratory network for malaria elimination. Malaria Journal. 2015; 14:40
- [40] Shang LY, Gao Q, Liu X, Shen YZ, Huang GQ. Evaluation on the effect of cooperative malaria control in 5 provinces of Central China in 30 years. Journal of Pathogen Biology. 2006;1(1):51-53
- [41] Zhang HW, Liu Y, Zhang SS, Xu BL, Li WD, Tang JH, Zhou SS, Huang F. Preparation of malaria resurgence in China: Case study of vivax malaria re-emergence and outbreak in Huang-Huai plain in 2006. Advances in Parasitology. 2014;86:205-230
- [42] Wang RB, Zhang QF, Zheng B, Xia ZG, Zhou SS, Tang LH, Gao Q, Wang LY, Wang RR. Transition from control to elimination: Impact of the 10-year global fund project on malaria control and elimination in China. Advances in Parasitology. 2014;86:289-318
- [43] Xia ZG, Zhang L, Feng J, Li M, Feng XY, Tang LH, Wang SQ, Yang HL, Gao Q, Kramer R, Ernest T, Yap P, Zhou XN. Lessons from malaria control to elimination: Case study in Hainan and Yunnan provinces. Advances in Parasitology. 2014;86:47-79

- [44] Xia ZG, Wang RB, Wang DQ, Feng J, Zheng Q, Deng CS, Abdulla S, Guan YY, Ding W, Yao JW, Qian YJ, Bosman A, Newman RD, Ernest T, O'Leary M, Xiao N. China-Africa cooperation initiatives in malaria control and elimination. Advances in Parasitology. 2014;86:319-337
- [45] Zhang Q, Sun J, Zhang Z, Geng Q, Lai S, Hu W, Clements AC, Li Z. Risk assessment of malaria in land border regions of China in the context of malaria elimination. Malaria Journal. 2016;15(1):546
- [46] Wang D, Cotter C, Sun X, Bennett A, Gosling RD, Xiao N. Adapting the local response for malaria elimination through evaluation of the 1-3-7 system performance in the China-Myanmar border region. Malaria Journal. 2017;16(1):54
- [47] Shi B, Zheng J, Qiu H, Yang GJ, Xia S, Zhou XN. Risk assessment of malaria transmission at the border area of China and Myanmar. Infectious Diseases of Poverty. 2017;6(1):108
- [48] Xu JW, Liu H. The relationship of malaria between Chinese side and Myanmar's five special regions along China-Myanmar border: A linear regression analysis. Malaria Journal. 2016;15(1):368
- [49] Sriwichai P, Karl S, Samung Y, Kiattibutr K, Sirichaisinthop J, Mueller I, Cui L, Sattabongkot J. Imported Plasmodium falciparum and locally transmitted Plasmodium vivax: Cross-border malaria transmission scenario in northwestern Thailand. Malaria Journal. 2017;16(1):258
- [50] Xu C, Wei QK, Li J, Xiao T, Yin K, Zhao CL, Wang YB, Kong XL, Zhao GH, Sun H, Liu X, Huang BC. Characteristics of imported malaria and species of Plasmodium involved in Shandong Province, China (2012-2014). The Korean Journal of Parasitology. 2016;54(4):407-414
- [51] Cao Y, Wang W, Liu Y, Cotter C, Zhou H, Zhu G, Tang J, Tang F, Lu F, Xu S, Gu Y, Zhang C, Li J, Cao J. The increasing importance of Plasmodium ovale and Plasmodium malariae in a malaria elimination setting: An observational study of imported cases in Jiangsu Province, China, 2011-2014. Malaria Journal. 2016;15:459
- [52] Feng J, Yan H, Feng XY, Zhang L, Li M, Xia ZG, Xiao N. Imported malaria in China, 2012. Emerging Infectious Diseases. 2014;20(10):1778-1780
- [53] Feng J, Xia ZG, Vong S, Yang WZ, Zhou SS, Xiao N. Preparedness for malaria resurgence in China: Case study on imported cases in 2000-2012. Advances in Parasitology. 2014;86:231-265
- [54] Zhang SS, Xia ZG, Yin JH, Yan H, Zhou SS, Li SZ, Zheng X, Huang F, Li M, Chen HT, Wang Q, Zhang L, Liu W, Xiao N, Zhou XN. Analysis report of National Technical Competition for diagnosis of parasitic diseases in 2012: I. Capability analysis of *Plasmodium* detection. Chinese Journal of Parasitology and Parasitic Diseases. 2013;31(2):131-134
- [55] Rabinovich RN, Drakeley C, Djimde AA, Hall BF, Hay SI, Hemingway J, Kaslow DC, Noor A, Okumu F, Steketee R, Tanner M, Wells TNC, Whittaker MA, Winzeler EA, Wirth

- DF, Whitfield K, Alonso PL. malERA: An updated research agenda for malaria elimination and eradication. PLoS Medicine. 2017;14(11):e1002456
- [56] The malERA Refresh Consultative Panel on Health Systems and Policy Research. mal-ERA: An updated research agenda for health systems and policy research in malaria elimination and eradication. PLoS Medicine. 2017;14(11):e1002454
- [57] Cibulskis RE, Alonso P, Aponte J, Aregawi M, Barrette A, Bergeron L, Fergus CA, Knox T, Lynch M, Patouillard E, Schwarte S, Stewart S, Williams R. Malaria: Global progress 2000-2015 and future challenges. Infectious Diseases of Poverty. 2016;5(1):61
- [58] Liu P, Guo Y, Qian X, Tang S, Li Z, Chen L. China's distinctive engagement in global health. Lancet. 2014;384(9945):793-804
- [59] Tang K, Li Z, Li W, Chen L. China's silk road and global health. Lancet. 2017;390(10112): 2595-2601
- [60] Sinha S, Medhi B, Sehgal R. Challenges of drug-resistant malaria. Parasite. 2014;21:61
- [61] Ashley EA, Dhorda M, Fairhurst RM, Amaratunga C, Lim P, Suon S, Sreng S, Anderson JM, Mao S, Sam B, Sopha C, Chuor CM, Nguon C, Sovannaroth S, Pukrittayakamee S, Jittamala P, Chotivanich K, Chutasmit K, Suchatsoonthorn C, Runcharoen R, Hien TT, Thuy-Nhien NT, Thanh NV, Phu NH, Htut Y, Han KT, Aye KH, Mokuolu OA, Olaosebikan RR, Folaranmi OO, Mayxay M, Khanthavong M, Hongvanthong B, Newton PN, Onyamboko MA, Fanello CI, Tshefu AK, Mishra N, Valecha N, Phyo AP, Nosten F, Yi P, Tripura R, Borrmann S, Bashraheil M, Peshu J, Faiz MA, Ghose A, Hossain MA, Samad R, Rahman MR, Hasan MM, Islam A, Miotto O, Amato R, MacInnis B, Stalker J, Kwiatkowski DP, Bozdech Z, Jeeyapant A, Cheah PY, Sakulthaew T, Chalk J, Intharabut B, Silamut K, Lee SJ, Vihokhern B, Kunasol C, Imwong M, Tarning J, Taylor WJ, Yeung S, Woodrow CJ, Flegg JA, Das D, Smith J, Venkatesan M, Plowe CV, Stepniewska K, Guerin PJ, Dondorp AM, Day NP, White NJ. Tracking resistance to artemisinin C. Spread of artemisinin resistance in Plasmodium falciparum malaria. The New England Journal of Medicine. 2014;371(5):411-423
- [62] Na-Bangchang K, Karbwang J. Emerging artemisinin resistance in the border areas of Thailand. Expert Review of Clinical Pharmacology. 2013;6(3):307-322