

All-flavor Search for a Diffuse Flux of Cosmic Neutrinos with Nine Years of ANTARES Data

```
A. Albert<sup>1</sup>, M. André<sup>2</sup>, M. Anghinolfi<sup>3</sup>, G. Anton<sup>4</sup>, M. Ardid<sup>5</sup>, J.-J. Aubert<sup>6</sup>, J. Aublin<sup>7</sup>, T. Avgitas<sup>7</sup>, B. Baret<sup>7</sup>, J. Barrios-Martí<sup>8</sup>, S. Basa<sup>9</sup>, B. Belhorma<sup>10</sup>, V. Bertin<sup>6</sup>, S. Biagi<sup>11</sup>, R. Bormuth<sup>12,13</sup>, S. Bourret<sup>7</sup>, M. C. Bouwhuis<sup>12</sup>, H. Brânzaș<sup>14</sup>, R. Bruijn<sup>12,15</sup>, J. Brunner<sup>6</sup>, J. Busto<sup>6</sup>, A. Capone<sup>16,17</sup>, L. Caramete<sup>14</sup>, J. Carr<sup>6</sup>, S. Celli<sup>16,17,18</sup>, R. Cherkaoui El Moursli<sup>19</sup>, T. Chiarusi<sup>20</sup>, M. Circella<sup>21</sup>, J. A. B. Coelho<sup>7</sup>, A. Coleiro<sup>7,8</sup>, R. Coniglione<sup>11</sup>, H. Costantini<sup>6</sup>, P. Coyle<sup>6</sup>, A. Creusot<sup>7</sup>, A. F. Díaz<sup>22</sup>,
A. Deschamps<sup>23</sup>, G. De Bonis<sup>16</sup>, C. Distefano<sup>11</sup>, I. Di Palma<sup>16,17</sup>, A. Domi<sup>3,24</sup>, C. Donzaud<sup>7,25</sup>, D. Dornic<sup>6</sup>, D. Drouhin<sup>1</sup>, T. Eberl<sup>4</sup>, I. El Bojaddaini<sup>26</sup>, N. El Khayati<sup>19</sup>, D. Elsässer<sup>27</sup>, A. Enzenhöfer<sup>6</sup>, A. Ettahiri<sup>19</sup>, F. Fassi<sup>19</sup>, I. Felis<sup>5</sup>, L. A. Fusco<sup>20,28</sup>, P. Gay<sup>7,29</sup>, V. Giordano<sup>30</sup>, H. Glotin<sup>31,32,33</sup>, T. Grégoire<sup>7</sup>, R. Gracia Ruiz<sup>7,34</sup>, K. Graf<sup>4</sup>, S. Hallmann<sup>4</sup>, H. van Haren<sup>35</sup>, A. J. Heijboer<sup>12</sup>,
V. Giordano<sup>30</sup>, H. Glotin<sup>31,32,33</sup>, T. Grégoire<sup>7</sup>, R. Gracia Ruiz<sup>7,34</sup>, K. Graf<sup>4</sup>, S. Hallmann<sup>4</sup>, H. van Haren<sup>33</sup>, A. J. Heijboer<sup>12</sup>, Y. Hello<sup>23</sup>, J. J. Hernández-Rey<sup>8</sup>, J. Hößl<sup>4</sup>, J. Hofestädt<sup>4</sup>, G. Illuminati<sup>8</sup>, C. W. James<sup>4</sup>, M. de Jong <sup>12,13</sup>, M. Jongen<sup>12</sup>, M. Kadler<sup>27</sup>, O. Kalekin<sup>4</sup>, U. Katz<sup>4</sup>, D. Kießling<sup>4</sup>, A. Kouchner<sup>7,33</sup>, M. Kreter<sup>27</sup>, I. Kreykenbohm<sup>36</sup>, V. Kulikovskiy<sup>6,37</sup>, C. Lachaud<sup>7</sup>, R. Lahmann<sup>4</sup>, D. Lefèvre<sup>38,39</sup>, E. Leonora<sup>11,30</sup>, M. Lotze<sup>8</sup>, S. Loucatos<sup>7,40</sup>, M. Marcelin<sup>9</sup>, A. Margiotta<sup>20,28</sup>, A. Marinelli<sup>41,42</sup>, J. A. Martínez-Mora<sup>5</sup>, R. Mele<sup>43,44</sup>, K. Melis<sup>12,15</sup>, T. Michael<sup>12</sup>, P. Migliozzi<sup>43</sup>, A. Moussa<sup>26</sup>, S. Navas<sup>45</sup>, E. Nezri<sup>9</sup>, M. Organokov<sup>34</sup>, G. E. Păvălaş<sup>14</sup>, C. Pellegrino<sup>20,28</sup>, C. Perrina<sup>16,17</sup>, P. Piattelli<sup>11</sup>, V. Popa<sup>14</sup>, T. Pradier<sup>34</sup>, L. Quinn<sup>6</sup>, C. Racca<sup>1</sup>, G. Riccobene<sup>11</sup>, A. Sánchez-Losa<sup>21</sup>, M. Saldaña<sup>5</sup>, I. Salvadori<sup>6</sup>, D. F. E. Samtleben<sup>12,13</sup>, M. Sanguineti<sup>3,24</sup>, P. Sapienza<sup>11</sup>, F. Schüssler<sup>40</sup>, C. Sieger<sup>4</sup>, M. Spurio<sup>20,28</sup>, Th. Stolarczyk<sup>40</sup>, M. Taiuti<sup>3,24</sup>, Y. Tayalati<sup>19</sup>, A. Trovato<sup>11</sup>, D. Turpin<sup>6</sup>, C. Tönnis<sup>8</sup>, B. Vallage<sup>7,40</sup>, V. Van Elewyck<sup>7,33</sup>, F. Versari<sup>20,28</sup>, D. Vivolo<sup>43,44</sup>, A. Vizzoca<sup>16,17</sup>, J. Wilms<sup>27</sup>, J. D. Zornoza<sup>8</sup>, and J. Zúñiga<sup>8</sup>
                                                                                                                 (The ANTARES Collaboration)
                 <sup>1</sup> GRPHE—Université de Haute Alsace—Institut universitaire de technologie de Colmar, 34 rue du Grillenbreit BP 50568-68008 Colmar, France
                        Technical University of Catalonia, Laboratory of Applied Bioacoustics, Rambla Exposició, E-08800 Vilanova i la Geltrú, Barcelona, Spain
                                                                                     INFN—Sezione di Genova, Via Dodecaneso 33, I-16146 Genova, Italy
             <sup>4</sup> Friedrich-Alexander-Universität Erlangen-Nürnberg, Erlangen Centre for Astroparticle Physics, Erwin-Rommel-Str. 1, D-91058 Erlangen, Germany
   5 Institut d'Investigació per a la Gestió Integrada de les Zones Costaneres (IGIC)—Universitat Politècnica de València. C/ Paranimf 1, E-46730 Gandia, Spain

6 Aix Marseille Univ, CNRS/IN2P3, CPPM, Marseille, France
                                                             <sup>7</sup> APC, Univ Paris Diderot, CNRS/IN2P3, CEA/Irfu, Obs de Paris, Sorbonne Paris Cité, France
                       <sup>8</sup> IFIC—Instituto de Física Corpuscular (CSIC—Universitat de València) c/ Catedrático José Beltrán, 2 E-46980 Paterna, Valencia, Spain
    <sup>9</sup> LAM—Laboratoire d'Astrophysique de Marseille, Pôle de l'Étoile Site de Château-Gombert, rue Frédéric Joliot-Curie 38, F-13388 Marseille Cedex 13, France
                                                        National Center for Energy Sciences and Nuclear Techniques, B.P.1382, R.P.10001 Rabat, Morocco

11 INFN—Laboratori Nazionali del Sud (LNS), Via S. Sofia 62, I-95123 Catania, Italy

12 Nikhef, Science Park, Amsterdam, The Netherlands
                                                                      Huygens-Kamerlingh Onnes Laboratorium, Universiteit Leiden, The Netherlands
                                                                                         Institute of Space Science, RO-077125 Bucharest, Măgurele, Romania
                                 Universiteit van Amsterdam, Instituut voor Hoge-Energie Fysica, Science Park 105, 1098 XG Amsterdam, The Netherlands

16 INFN—Sezione di Roma, P.le Aldo Moro 2, I-00185 Roma, Italy

17 Dipartimento di Fisica dell'Università La Sapienza, P.le Aldo Moro 2, I-00185 Roma, Italy
                                                                            <sup>18</sup> Gran Sasso Science Institute, Viale Francesco Crispi 7, I-00167 L'Aquila, Italy
                                               <sup>19</sup> University Mohammed V in Rabat, Faculty of Sciences, 4 av. Ibn Battouta, B.P. 1014, R.P. 10000, Morocco
                                                                 INFN—Sezione di Bologna, Viale Berti-Pichat 6/2, I-40127 Bologna, Italy; Ifusco@bo.infn.it

21 INFN—Sezione di Bari, Via E. Orabona 4, I-70126 Bari, Italy
                                            <sup>22</sup> Department of Computer Architecture and Technology/CITIC, University of Granada, E-18071 Granada, Spain
                                                                        Géoazur, UCA, CNRS, IRD, Observatoire de la Côte d'Azur, Sophia Antipolis, France

24 Dipartimento di Fisica dell'Università, Via Dodecaneso 33, I-16146 Genova, Italy
                                                                                                       Université Paris-Sud, F-91405 Orsay Cedex, France
                                                  <sup>26</sup> University Mohammed I, Laboratory of Physics of Matter and Radiations, B.P.717, Oujda 6000, Morocco
                                 <sup>27</sup> Institut für Theoretische Physik und Astrophysik, Universität Würzburg, Emil-Fischer Str. 31, D-97074 Würzburg, Germany
                              <sup>28</sup> Dipartimento di Fisica e Astronomia dell'Università, Viale Berti Pichat 6/2, I-40127 Bologna, Italy; federico.versari@bo.infn.it
          <sup>29</sup> Laboratoire de Physique Corpusculaire, Clermont Université, Université Blaise Pascal, CNRS/IN2P3, BP 10448, F-63000 Clermont-Ferrand, France <sup>30</sup> INFN—Sezione di Catania, Viale Andrea Doria 6, I-95125 Catania, Italy
                                                             31 LSIS, Aix Marseille Université CNRS ENSAM LSIS UMR 7296, F-13397 Marseille, France
32 Université de Toulon CNRS LSIS UMR 7296, F-83957 La Garde, France
33 Lacitus Université de France, E 75005 Paris, France
                                                                                                      Institut Universitaire de France, F-75005 Paris, France
                                                                         <sup>34</sup> Université de Strasbourg, CNRS, IPHC UMR 7178, F-67000 Strasbourg, France
                      Royal Netherlands Institute for Sea Research (NIOZ) and Utrecht University, Landsdiep 4, 1797 SZ 't Horntje (Texel), The Netherlands
                              Dr. Remeis-Sternwarte and ECAP, Friedrich-Alexander-Universität Erlangen-Nürnberg, Sternwartstr. 7, D-96049 Bamberg, Germany
                                                     Moscow State University, Skobeltsyn Institute of Nuclear Physics, Leninskie gory, 119991 Moscow, Russia
                                            <sup>40</sup> Direction des Sciences de la Matière—Institut de recherche sur les lois fondamentales de l'Univers—Service de Physique des Particules, CEA Saclay,
                                                                                                                  F-91191 Gif-sur-Yvette Cedex. France
                                                                                     <sup>41</sup> INFN—Sezione di Pisa, Largo B. Pontecorvo 3, I-56127 Pisa, Italy
                                                                       <sup>42</sup> Dipartimento di Fisica dell'Università, Largo B. Pontecorvo 3, I-56127 Pisa, Italy
<sup>43</sup> INFN—Sezione di Napoli, Via Cintia I-80126 Napoli, Italy
                                                             <sup>44</sup> Dipartimento di Fisica dell'Università Federico II di Napoli, Via Cintia I-80126, Napoli, Italy
                                        <sup>45</sup> Dpto. de Física Teórica y del Cosmos & C.A.F.P.E., University of Granada, E-18071 Granada, Spain; navas@ugr.es
                                                                     Received 2017 December 23; accepted 2017 December 30; published 2018 January 18
```

Abstract

The ANTARES detector is at present the most sensitive neutrino telescope in the northern hemisphere. The highly significant cosmic neutrino excess observed by the Antarctic IceCube detector can be studied with ANTARES, exploiting its complementing field of view, exposure, and lower energy threshold. Searches for an all-flavor diffuse neutrino signal, covering nine years of ANTARES data taking, are presented in this Letter. Upward-going events are used to reduce the atmospheric muon background. This work includes for the first time in ANTARES both track-like (mainly ν_{μ}) and shower-like (mainly ν_{e}) events in this kind of analysis. Track-like events allow for an increase of the effective volume of the detector thanks to the long path traveled by muons in rock and/or sea water. Shower-like events are well reconstructed only when the neutrino interaction vertex is close to, or inside, the instrumented volume. A mild excess of high-energy events over the expected background is observed in nine years of ANTARES data in both samples. The best fit for a single power-law cosmic neutrino spectrum, in terms of perflavor flux at 100 TeV, is $\Phi_0^{1f}(100 \text{ TeV}) = (1.7 \pm 1.0) \times 10^{-18} \text{ GeV}^{-1} \text{ cm}^{-2} \text{ s}^{-1}$ with spectral index $\Gamma = 2.4^{+0.5}_{-0.4}$. The null cosmic flux assumption is rejected with a significance of 1.6 σ .

Key words: astroparticle physics - neutrinos

1. Introduction

A diffuse flux of cosmic neutrinos—here, and in the rest of this paper, the word *neutrino* refers to both ν and $\bar{\nu}$ —might originate from the ensemble of unresolved sources, too faint to be individually detected, and/or from the interactions of highenergy cosmic rays (CRs) as they propagate over cosmic distances. CRs can produce neutrinos when they inelastically interact on nucleons or photons. In the first case, the so-called pp reaction, a large amount of secondaries is produced, including short-lived mesons decaying into neutrinos (Kelner et al. 2006); the second case is described by photo-production processes, where the $p\gamma$ reaction produces a Δ -resonance, which gives pions. Neutrinos and γ -rays originate in the decay chain of these mesons (Mannheim et al. 2001). High-energy photons, however, can interact with thermal protons and photons. These processes, in turn, create photons of lower energies, distorting the original γ -ray spectrum. Neutrinos are weakly interacting particles and consequently do not suffer from significant absorption processes due to the presence of matter and radiation fields. Thus, their spectral energy distribution is not degraded.

The observation of a diffuse flux of cosmic neutrinos, i.e., the measurement of its spectrum and flavor composition, would provide information on the CR production, acceleration, and interaction properties. Neutrinos should follow the energy spectrum of their parent CRs, $\propto E^{-\Gamma}$ with $\Gamma \sim 2$ according to the diffusive shock acceleration mechanism (Bell 1978). Under the assumption that neutrinos are produced in charged meson decays, their flux at the source has a flavor composition as $\nu_e:\nu_\mu:\nu_\tau=1:2:0$. Vacuum oscillations over cosmic distances produce equipartition in the three flavors at Earth.

Searches for a diffuse flux of cosmic neutrinos by the IceCube collaboration have yielded the observation of an excess of events over the expected atmospheric background (Aartsen et al. 2014, 2015, 2016). The measured flux can be modeled with a single power law $dN_{\nu}/dE_{\nu}=\Phi_0E_{\nu}^{-\Gamma}$. Assuming an isotropic astrophysical neutrino flux at Earth in flavor equipartition, the best-fit spectral index is $\Gamma=2.50\pm0.09$ and the normalization at 100 TeV is $\Phi_0^{3f}(100~\text{TeV})=6.7^{+1.1}_{-1.2}\times10^{-18}~\text{GeV}^{-1}~\text{cm}^{-2}~\text{s}^{-1}~\text{sr}^{-1}$ for an all-flavor flux (3f) (Aartsen et al. 2015). The measurement of muon neutrinos coming only from the northern hemisphere yields a best-fit single-flavor flux $\Phi_0^{1f}(100~\text{TeV})=9.0^{+3.0}_{-2.7}\times10^{-19}~\text{GeV}^{-1}~\text{cm}^{-2}~\text{s}^{-1}~\text{sr}^{-1}$ and $\Gamma=2.13\pm0.13$ (Aartsen et al. 2016). The latter is sensitive to neutrinos of energies larger than

100 TeV because of the more abundant atmospheric background, while the former, all-flavor searches, have lower energy thresholds. The tension between the two measurements could hint at multiple cosmic contributions to the IceCube signal (Palladino et al. 2016).

The ANTARES telescope (Ageron et al. 2011) can provide valuable information on the study of this signal, especially in the case of the presence of a Galactic contribution. Because of its lower energy threshold, ANTARES can constrain such a contribution, which is expected to be more intense at lower energies with respect to extragalactic signals. This applies both for point-like sources (Adrián-Martínez et al. 2014) and for extended emission regions (Adrián-Martínez et al. 2016; Albert et al. 2017b). Past searches for a diffuse flux of cosmic neutrinos with ANTARES data were below the sensitivity for detecting a signal at the level of the flux observed by IceCube (Aguilar et al. 2011; Schnabel & Hallmann 2015; Albert et al. 2017a). The analysis presented in this Letter is based on improved reconstruction techniques and, for the first time, on an all-flavor search. The livetime of the analyzed data sample is also largely extended with respect to previous analyses.

2. Detector and Data Sample

The ANTARES underwater neutrino telescope (Ageron et al. 2011) is located 40 km off-shore of Toulon, France, in the Mediterranean Sea (42° 48′ N, 6° 10′ E). It consists of a three-dimensional array of 10-inch photomultiplier tubes (PMTs) distributed along 12, 450 m long, vertical lines, anchored to the sea-bed at a depth of about 2500 m and kept taut by a top buoy.

Neutrino detection is based on the observation of Cherenkov light induced in the medium by relativistic charged particles. Cherenkov photons can produce signals in the PMTs ("hits"). The position, time, and collected charge of the hits are used to infer the direction and energy of the incident neutrino. Triggers based on combinations of local coincidences are applied to discard events produced by environmental light emitters like inorganic ⁴⁰K decays and organic bioluminescence (Aguilar et al. 2007).

Charged current (CC) interactions of muon neutrinos produce a track signature in the detector. For these events, a median angular resolution as low as 0°.4 is achieved (Adrián-Martínez et al. 2014). An all-flavor neutral current (NC) as well as ν_e and ν_τ CC interactions produce electromagnetic and hadronic showers with an almost point-like emission of Cherenkov photons. These events are reconstructed when the

neutrino interacts close to, or inside, the instrumented volume (Albert et al. 2017c) with a median angular resolution of the order of 3° and a relative energy resolution as low as 10% in the case of CC ν_e interactions above some tens of TeV.

Data collected from 2007 to 2015 are considered, corresponding to an equivalent livetime of 2450 days. In order to avoid biases in the optimization of the event selection, the analysis follows a *blind* policy, according to which all cuts are optimized on Monte Carlo only, with 10% of the data used to check the agreement with simulations. Since the data acquisition conditions in the deep sea are variable, the simulation of the apparatus follows the data-taking conditions (Fusco & Margiotta et al. 2016).

3. Search Method

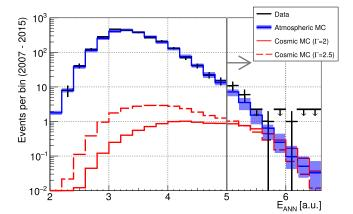
The search strategy follows a two-step procedure. First, an event selection chain is defined to overcome the large background of atmospheric muons. Second, since the cosmic signal has a harder energy spectrum and becomes more intense than the atmospheric one at high energies, an energy-related selection maximizes the sensitivity of the search. Thus, the model rejection factor (MRF) procedure (Hill & Rawlins 2003) based on the Feldman and Cousins upper limit estimation (Feldman & Cousins 1998) is applied.

An isotropic flux over the whole sky is assumed for cosmic neutrinos, equally distributed into the three neutrino flavors and between ν and $\bar{\nu}$, and with a single power-law energy spectrum. Two possible spectral indexes are considered for the optimization of the event selection: $\Gamma=2.0$ and $\Gamma=2.5$.

The most abundant background comes from penetrating atmospheric muons reaching the apparatus. The MUPAGE simulation code (Becherini et al. 2006; Carminati et al. 2008) is used to produce samples of atmospheric muon bundles deep underwater. The Earth can be used as a shield to reduce the influence of these muons, by discarding events that are reconstructed as downward-going. Nonetheless, a certain amount of atmospheric muon events could still be misreconstructed as upward-going. A selection based on the event reconstruction quality parameters (see below) allows for a significant reduction of their amount.

Atmospheric neutrinos are produced together with muons and cannot be shielded by the Earth. Two spectral components contribute to the total atmospheric neutrino flux, namely the *conventional* and the *prompt* component. The former comes from neutrinos produced in the decays of pions and kaons; the latter originates from the decays of charmed hadrons. Charmed hadrons are much shorter-lived than pions and kaons and they almost immediately decay, producing a harder neutrino energy spectrum. In this work, the conventional component is described according to the calculations in Honda et al. (2007), while the prompt component follows the prescription of Enberg et al. (2008). Different assumptions in the description of atmospheric neutrino fluxes are accounted for as systematic effects.

Track-like events are reconstructed through a multi-step procedure based on likelihood fits (Adrián-Martínez et al. 2014) using hits registered by the PMTs. The discrimination between downward-going atmospheric muons and high-energy neutrino-induced events is accomplished by applying, a priori, a cut on the reconstructed zenith angle ($\theta^{track} > 90^{\circ}$). Neutrino-induced events are then selected against wrongly reconstructed muons, keeping events with low angular error estimates and



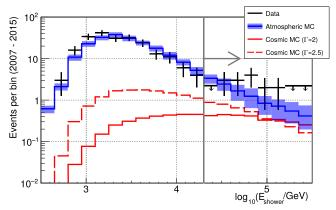


Figure 1. Distribution of the energy estimator for track-like (top panel) and shower-like (bottom panel) events, after the event selection chain. The solid (dashed) red histogram shows the cosmic neutrino expectation for a cosmic flux proportional to E^{-2} ($E^{-2.5}$) with normalization $\Phi_0^{lf}(100~{\rm TeV})=10^{-18}~(1.5\times10^{-18})~{\rm GeV}^{-1}~{\rm cm}^{-2}~{\rm s}^{-1}$. The blue line represents the sum of all atmospheric events, scaled up to match the fitted atmospheric contribution as described in the text. All the uncertainties related to this evaluation, taken into account as described in the text, are depicted as a shaded area. The gray line represents the energy-related cut. Data after unblinding are shown as black crosses. For empty bins, upper limits are indicated by a horizontal bar with an extremy beneath

good track quality parameters (Adrian-Martinez et al. 2012). An energy-related variable such as the number of hits used in the track reconstruction is considered as well to reduce the number of background events. The resulting atmospheric neutrino rate in the track channel is about one event/day, with a contamination from atmospheric muons below the percent level in this sample.

Since the energy cannot be directly measured in the case of CC ν_{μ} track-like events, a proxy for the event energy must be used. An algorithm based on artificial neural networks (Schnabel 2013) is used for this purpose. Figure 1 (top) shows the energy estimator distribution for the selected neutrino sample. The vertical line and arrow show the optimal selection cut obtained with the MRF procedure. Above the cut value $E_{\rm ANN} > 5$, a total of 13.5 background neutrino events are expected, and about 3–3.5 events should be produced by an IceCube-like signal. This depends on the spectral index and flux normalization resulting from the different best-fit values described above.

The event selection chain described in Albert et al. (2017c) is used in this work to obtain a high-purity sample of shower-like events. No explicit veto on atmospheric events is applied;

events reconstructed up to 10° above the horizon are considered and events entering into the final track-like sample are excluded. The muon-rejecting procedure leaves about 8×10^{-3} atmospheric muons per day in the sample. The resulting atmospheric neutrino rate in the shower channel is 0.1 events/day. However, the rejection of atmospheric muon events is more difficult at the highest energies, where the contamination is larger. The final selection is obtained after rejecting events with reconstructed shower energy below 20 TeV. This value arises from the MRF optimization to obtain the best sensitivity to the IceCube cosmic neutrino signal flux. The reconstructed shower energy distribution is shown in Figure 1 (bottom). After the energy-related selection, 10.5 background events (6.5 neutrinos and 4 atmospheric muons) are expected. Assuming a cosmic flux proportional to E^{-2} ($E^{-2.5}$) with normalization Φ_0^{1f} (100 TeV) = 10^{-18} (1.5 × 10^{-18}) GeV⁻¹ cm⁻² s⁻¹ sr⁻¹, compatible with the flux measured in Aartsen et al. (2015, 2016), 3 (3.5) signal events are expected.

4. Results

The unblinding of the two samples yields a total of 33 events (19 tracks and 14 showers), as shown in Figure 1. The expectation from Monte Carlo simulations for the background is 24 events (13.5 tracks and 10.5 showers), with an estimated uncertainty of ± 7 events. The uncertainties related to the atmospheric neutrino fluxes, to the detector efficiency and to the water properties have been accounted for. A $\pm 25\%$ uncertainty on the normalization of the conventional atmospheric neutrino component is considered (Barr et al. 2006); the highest and lowest predictions from the computations of Enberg et al. (2008) have been used as uncertainty on the prompt component. It should be noted that IceCube measurements strongly constrain the predictions of prompt neutrino fluxes (Aartsen et al. 2016). The effect of the H3a (Gaisser 2016) model of the CR energy spectrum and composition around the knee is also considered.

Uncertainties on the background due to wrongly reconstructed atmospheric muons are taken into account, allowing for changes in the normalization by $\pm 40\%$ (Aguilar et al. 2010). The effect is negligible in the track channel, because of the low contamination in this sample, but represents around 50% of the total uncertainty on the background for shower-like events.

Finally, the effect of the uncertainty on the detector response on signal and background is evaluated by varying input parameters in the Monte Carlo simulations. Water properties and the efficiency of the optical modules are varied according to the known uncertainties on the values used for the simulation. The corresponding effect is around 20% at high energies and induces a change of shape in the energy estimation, accounted for in the fitting procedure presented below. The overall uncertainty on the background coming from all the effects mentioned above is of the order of ± 4 events for each sample. Uncertainties coming from independent sources are added in quadrature in the overall estimation, while correlated uncertainties are summed-up linearly.

Once these effects are taken into account, the observation can be translated into a 68% confidence interval (C.I.) and a 90% confidence level (C.L.) upper limit (U.L.) according to the method of Conrad et al. (2003). The results are reported in Table 1, together with the sensitivity of the analysis as estimated from the MRF procedure. These limits and sensitivities are valid in the energy range 40 TeV-7 PeV (30

 Table 1

 Sensitivity and Unblinded Results from Counting Statistics

	$\Gamma = 2.0$	$\Gamma = 2.5$
$\Phi_0^{1f,90\% \text{Sens.}} (100 \text{ TeV})$	1.2×10^{-18}	2.0×10^{-18}
$\Phi_0^{1f,90\%\text{U.L.}}(100\text{ TeV})$	4.0×10^{-18}	6.8×10^{-18}
$\Phi_0^{1f,68\%\text{C.I.}}(100\text{ TeV})$	$(0.29-2.9) \times 10^{-18}$	$(0.5-5.0) \times 10^{-18}$

Note. The one-flavor 90% confidence level sensitivity $\Phi_0^{1f,90\% Sens.}$ and upper limit $\Phi_0^{1f,90\% U.L.}$ flux normalization factors at 100 TeV are reported, as well as the 68% confidence interval $\Phi_0^{1f,68\% C.L.}$, under the assumption of a cosmic spectrum proportional to E^{-2} or $E^{-2.5}$. Systematic effects are included in these estimations. Fluxes are shown in units of GeV^{-1} cm⁻² s⁻¹ sr⁻¹.

TeV–1.5 PeV) for spectral index $\Gamma=2.0$ (2.5), where 90% of the combined track and shower signal is expected. The observed excess does not translate into a significant observation of a cosmic signal, even though a null cosmic flux hypothesis can be excluded at 85% C.L.

The observed distributions of the energy estimators, after the final selection, are fitted using a maximum-likelihood method as done in Aartsen et al. (2015). Monte Carlo simulations are used to create templates of the cosmic signal and of the atmospheric backgrounds, considering different normalizations and spectral indexes for the signal. Binned distributions of energy estimators of data and of the Monte Carlo templates are considered. The final likelihood L is given by the product of the individual likelihoods $L_{i,S}$ computed for each bin i of the energy estimator distribution for the shower (sh) and track (tr) samples S separately. The distribution of data and templates are compared considering Poisson statistics, with a Gaussian penalty factor to account for systematic effects on the Monte Carlo input parameters τ_i^* :

$$\begin{split} L &= \prod_{S \in \{\text{sh,tr}\}} \prod_{i=0}^{N_{S}} L_{i,S} \\ L_{i,S} &= e^{-\mu_{i,S}} \cdot \frac{\mu_{i}^{k_{i,S}}}{k_{i,S}!} \cdot \prod_{j} \frac{1}{2\pi\sigma[\tau_{i,S,j}]} e^{-\frac{(\tau_{i,S,j} - \tau_{i,S,j}^{*})^{2}}{\sigma^{2}[\tau_{i,S,j}]}}, \end{split}$$

where μ_i is the expected number of events in the *i*-th bin from the simulated templates, N_S is the number of bins in the energy estimator histogram for each event sample and $k_{i,S}$ is the number of events observed in data for that event sample in that bin. The nuisance parameters $\tau_{i,S,j}$ considered here are the atmospheric neutrino background normalization; the residual atmospheric muon background, relevant in the shower analysis only; an energy-scale shift, which can be produced by the uncertainty on water properties and optical module efficiencies, as well as on the response of the PMTs. The considered effects modify the expected μ_i in the simulated templates analogously to what has been reported above. The atmospheric normalization is fitted simultaneously for the two samples, assuming that the background fluxes should follow the same modeling. The possible energy shift is considered separately for cascades and tracks. The 2D log-likelihood profile, after having fixed the nuisance parameters to the best-fit values, is shown in Figure 2. The 68% and 90% C.L. contours from this analysis are shown together with the best-fit results from IceCube analyses.

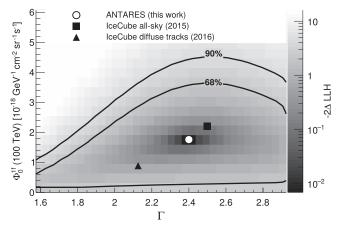


Figure 2. 2D log-likelihood scan of the diffuse cosmic flux normalization and spectral index. The 68% and 90% confidence contours are shown as black lines. The empty circle is the best-fit point from this analysis, compared to the IceCube best fits from the all-sky combined analysis (Aartsen et al. 2015; full square) and the diffuse flux analysis using tracks (Aartsen et al. 2016; full triangle). The color gradient represents the log-likelihood difference with respect to the best-fit point.

The likelihood profile shows a flat minimum region, which does not allow for significantly constraining the properties of the cosmic signal, but excludes extremely hard spectra or intense fluxes. The best-fit cosmic flux from ANTARES data yields a single-flavor normalization at 100 TeV of $\Phi_0^{1f}(100~{\rm TeV}) = (1.7 \pm 1.0) \times 10^{-18}~{\rm GeV}^{-1}~{\rm cm}^{-2}~{\rm s}^{-1}~{\rm sr}^{-1}$ and a spectral index $\Gamma = 2.4^{+0.5}_{-0.4}$, when profiling the likelihood at the 68% C.L. The best-fit value for the atmospheric neutrino normalization is 25% higher than the Monte Carlo simulations according to the predictions of Honda et al. (2007), as was also observed by Adrián-Martínez et al. (2013). This agrees with the event rates observed below the analysis energy threshold, where the sample is dominated by atmospheric events. An energy-scale shift of -0.12in the logarithm of the shower energy estimator provides the bestfit results; for the track energy estimator, a null shift is found. The same results are found when fitting the low-energy part of the energy distributions only, under the assumption that a cosmic signal would not be visible there.

Both IceCube best-fit points lie in the 68% C.L. contour of this analysis. Not shown here are the 68% C.L. contours from Aartsen et al. (2015, 2016), which would also entirely be inside the 68% C.L. contour depicted in Figure 2. The hypothesis of a null cosmic flux is excluded at 1.6σ , assuming the best-fit hypothesis in a likelihood-ratio test. Even though this significance is not large, this result leans toward the observation of a cosmic neutrino flux compatible with the one observed in the IceCube data.

The authors acknowledge the financial support of the funding agencies: Centre National de la Recherche Scientifique (CNRS), Commissariat à l'énergie atomique et aux énergies alternatives (CEA), Commission Européenne (FEDER fund and Marie Curie Program), Institut Universitaire de France (IUF), IdEx program and UnivEarthS Labex program at Sorbonne Paris Cité (ANR-10-LABX-0023 and ANR-11-

IDEX-0005-02), Labex OCEVU (ANR-11-LABX-0060) and the A*MIDEX project (ANR-11-IDEX-0001-02), Région Îlede-France (DIM-ACAV), Région Alsace (contrat CPER), Région Provence-Alpes-Côte d'Azur, Département du Var and Ville de La Seyne-sur-Mer, France; Bundesministerium für Bildung und Forschung (BMBF), Germany; Istituto Nazionale di Fisica Nucleare (INFN), Italy; Nederlandse organisatie voor Wetenschappelijk Onderzoek (NWO), the Netherlands; Council of the President of the Russian Federation for young scientists and leading scientific schools supporting grants, Russia; National Authority for Scientific Research (ANCS), Romania; Ministerio de Economía y Competitividad (MINECO): Plan Estatal de Investigación (refs. FPA2015-65150-C3-1-P, -2-P and -3-P, (MINECO/FEDER)), Severo Ochoa Centre of Excellence and MultiDark Consolider (MINECO), and Prometeo and Grisolía programs (Generalitat Valenciana), Spain; Ministry of Higher Education, Scientific Research and Professional Training, Morocco. We also acknowledge the technical support of Ifremer, AIM and Foselev Marine for the sea operation and the CC-IN2P3 for the computing facilities.

ORCID iDs

L. A. Fusco https://orcid.org/0000-0001-8254-3372

References

```
Aartsen, M. G., Abraham, K., Ackermann, M., et al. 2015, ApJ, 809, 98
Aartsen, M. G., Abraham, K., Ackermann, M., et al. 2016, ApJ, 833, 3
Aartsen, M. G., Ackermann, M., Adams, J., et al. 2014, PhRvL, 113, 101101
Adrian-Martinez, S., Al Samarai, I., Albert, A., et al. 2012, ApJ, 760, 53
Adrián-Martínez, S., Albert, A., Al Samarai, I., et al. 2013, EPJC, 73, 2606
Adrián-Martínez, S., Albert, A., André, M., et al. 2014, ApJL, 786, L5
Adrián-Martínez, S., Albert, A., André, M., et al. 2016, PhLB, 760, 143
Ageron, M., Aguilar, J. A., Al Samarai, I., et al. 2011, NIMPA, 656, 11
Aguilar, J. A., Al Samarai, I., Albert, A., et al. 2011, PhLB, 696, 16
Aguilar, J. A., Albert, A., Ameli, F., et al. 2007, NIMPA, 570, 107
Aguilar, J. A., Albert, A., Anton, G., et al. 2010, APh, 34, 179
Albert, A., André, M., Anghinolfi, M., et al. 2017a, EPJC, 77, 419
Albert, A., André, M., Anghinolfi, M., et al. 2017b, PhRvD, 96, 062001
Albert, A., André, M., Anghinolfi, M., et al. 2017c, AJ, 154, 275
Barr, G. D., Robbins, S., Gaisser, T. K., & Stanev, T. 2006, PhRvD, 74,
Becherini, Y., Margiotta, A., Sioli, M., & Spurio, M. 2006, APh, 25, 1
Bell, A. R. 1978, MNRAS, 182, 147
Carminati, G., Bazzotti, M., Margiotta, A., & Spurio, M. 2008, CoPhC,
   179, 915
Conrad, J., Botner, O., Hallgren, A., & Pérez de Los Heros, C. 2003, PhRvD,
   67, 012002
Enberg, R., Reno, M. H., & Sarcevic, I. 2008, PhRvD, 78, 043005
Feldman, G. J., & Cousins, R. D. 1998, PhRvD, 57, 3873
Fusco, L. A., & Margiotta, A. (for the ANTARES Collaboration) 2016, EPJWC,
   116, 02002
Gaisser, T. K. 2016, JPhCS, 718, 052014
Hill, G. C., & Rawlins, K. 2003, APh, 19, 393
Honda, M., Kajita, T., Kasahara, K., Midorikawa, S., & Sanuki, T. 2007,
   PhRvD, 75, 043006
Kelner, S. R., Aharonian, F. A., & Bugayov, V. V. 2006, PhRvD, 74, 034018
Mannheim, K., Protheroe, R., & Rachen, J. P. 2001, PhRvD, 63, 023003
Palladino, A., Spurio, M., & Vissani, F. 2016, JCAP, 12, 045
Schnabel, J. (for the ANTARES Collaboration) 2013, NIMPA, 725, 106
Schnabel, J., & Hallmann, S. (for the ANTARES Collaboration) 2015,
```

POS(ICRC2015)1065, https://pos.sissa.it/236/1065/pdf