

INDO-PACIFIC TUNA DEVELOPMENT AND MANAGEMENT PROGRAMME (IPTP)

and the second second

and the second 1 .

(a) The second s second se

GROWTH OF INDIAN OCEAN YELLOWFIN TUNA ESTIMATED FROM SIZE FREQUENCIES DATA COLLECTED ON FRENCH PURSE SEINERS

 $\sum_{i=1}^{n} \frac{1}{2} \left\{ \frac{1}{2}$

INDIAN OCEAN, 7-12 OCTOBER, 1991

TWS/91/17 WORKSHOP ON STOCK ASSESSMENT OF YELLOWFIN TUNA IN THE

> Cote: 8 × 8330 Ex: 1 * ORSTOM Biologist, SFA, BP 449, Victoria, Mahe, SEYCHELLES

a be the page of the first second second

The basic data are the size frequencies samples of the catch made by the French purse seiners between 1984 and 1989. The size spectra extends from 30 to 170 cm. It comprises a part of the size range exploited by the artisanal fishery (smaller fish) and by the longline fishery (bigger fish). Therefore, these samples represent the bulk of yellowfin sizes exploited in the Indian Ocean.

Fonds Documentaire ORSTOM

We used the Bhattacharya method to analyse the modal distribution.

be described by the Von Bertalanffy growth curve (VBGF). This was observed in the Atlantic through tagging techniques: 1.4 cm/month for fish measuring less than 65 cm FL (Fonteneau, 1980; Bard, 1984; Miyabe, 1984). An analysis carried out from size frequencies data in Vanuatu (SW Pacific) resulted in 1.3 cm/month rates between 30 and 50 cm FL (Brouard et al 1984). A preliminary study (Marsac and Lablache, 1985) suggested this growth pattern in the Indian Ocean. A longer data series allows now a revision of this analysis.

hypotheses are proposed. The first one suggests a high growth rate during the first ages, as commonly observed in most of the species of fish. It is supported by observations of Wang and Tanaka (1986) and Huang et al. (1973). These authors found growth rates as high as 3.32 to 3.39 cm/month for yellowfin ranging between 35 and 92 cm. Marcille and Stequert (1976) got a 3 cm/month rate between 45 and 70 cm; Anderson (1988) estimated a rate of 2.9 cm/month between 30 and 70 cm. Similar values were observed in the Eastern Pacific (Wild, 1986), Central Pacific (Uchiyama and Struhsaker, 1981) and Western Pacific (Yamanaka, 1988), And the president street and the second

11 S . 11 ter ser ser INTRODUCTION

SOURCE OF DATA AND METHOD

المالية الأحماد الأجراب

1.1.1.1

by Francis MARSAC *

The current status of research on Yellowfin tuna growth is open to debate. Two main

The second hypothesis is a two step growth pattern, with a low rate in the young ages and a sudden increase in the intermediate ages, leading to a common growth trend that can

1.1897 保護主義主任 人名 , angeng a the begging of the two and the state of the second of the

FROM SIZE FREQUENCIES DATA COLLECTED ON FRENCH PURSE SEINERS

""。 "我们的过去?"他们的话道:"你们们们没有了我来。"

GROWTH OF INDIAN OCEAN YELLOWFIN TUNA ESTIMATED

25.4 32.42 · · · (Colombo, Sri Lanka, 7 - 12 October 1991) the property of the state of the part of the

WORKSHOP ON STOCK ASSESSMENT OF YELLOWFIN TUNA Repairing to the restored to the second MARCH COLT BUT DATES AND IN THE INDIAN OCEAN

新日本市的遗传之"广治社" المحاصين فالمجيون والمحص والمحاص

> ä ω

RESULTS

Through these data, the population appears as composed of three major groups (fig.1) :

- juveniles (size < 70 cm FL) caracterized by well pronounced modes. Though they are caught all the year round, the maximum occurence is found during the 3rd quarter, in relation with purse seine fishing on logs.

- fish from 80 to 120 cm FL: poorly represented in the catch from 1984 to 1987, they become more abundant in 1988 and 1989. However, they remain in low proportion in the catch compared with juveniles and adults.

- adults (size > 120 cm): well represented but the distinction between the modes is tricklish due to the combined effects of a slow growth rate, a different growth pattern between males and females and different individual history.

A first view of the connection between modes is given on a quarterly basis in figure 2.

More detailed information is obtained on a monthly basis. During the first 21 months of the life cycle, the modal progression suggests a recruitment in the surface fishery in May and June (size between 40 and 42 cm FL). In the yellowfin population, the gonad index reaches peak values from December to March (fig.3) and larvae should appear during the first quarter (Hassani and Stequert, 1991). The recruits found in May and June would represent a cohort born in the very beginning of the year.

Five cohorts with clear modal progression were selected and their growth pattern compared on the basis of a birth in December or January. A graphic representation (fig. 4) points out a good coherence between all of these. The growth is linear from 6 to 18 months, with an average rate of 1.5 cm/month. Then the growth rate increases up to 4 cm/month between 20 and 24 months. This growth curve cannot be modelized along the whole size range. The Von Bertalanffy Growth Function was calculated from 24 months and produced the following estimators:

L- - 173.1 cm K - 0.65 to - 1.03 year

According to the specific processing applied there, no biological meaning can be given to the parameter to.

An additional analysis focusing on largest sizes gives a slightly higher L -, estimated at 174 cm, with K \sim 0.66 (Sabadach, manuscript).

The growth in weight is calculated using the length-weight relationship proposed by Hallier (manuscript, this meeting). The curves are presented in figure 5 and a key between age, size and weight in Table 1.

DISCUSSION

The estimation of size at age 1 is in accordance with the size found in the Indian Ocean by Yabuta *et al.* (1960), based on scale readings. The differences appear later and bigger sizes are estimated by the present growth equation.

1 3 1 M E

This particular two step growth pattern seems consistent between size frequencies analysis and tagging techniques, while different figures are given by otoliths, scales or vertebrae rings readings. For most of the otoliths readings, small size fish are in concern and no comprehensive. growth equation can be proposed. In the other hand, selectivity is often invocated as a restriction to modal analysis an tagging based results. Since no results on the whole size range are available through direct methods, the growth equation given in this study could be considered as a reasonable hypothesis for this working group. р. Э

料理事 というなないでは、「たいしから」

REFERENCES

ي الد ۲۸ دي افو ليجه الحا د سا

. ..

- ANDERSON, R.C., 1988 Growth and migration of juvenile yellowfin tuna (*Thunnus albacares*) in the central Indian Ocean. *Coll. Vol. Work Doc.*, IPTP, TWS/88/21: 28 39.
- BARD, F.X., 1984 Croissance de l'albacore (Thunnus albacares) Atlantique d'après les données de marquage. Rec. Doc. Sci., ICCAT, 20 (1) : 104 - 116.

BROUARD, F., R. GRANDPERRIN et E. CILLAUREN, 1984 – Croissance des jeunes thons jaunes (*Thunnus albacares*) et des bonites (*Katsuwonus pelamis*) dans le Pacifique tropical occidental. Mission ORSTOM de Port-Vila. Notes et Documents d'océanographie, 10, 23 p.

FONTENEAU, A., 1980 - La croissance de l'albacore de l'Atlantique est., Rec. Doc. Sci., ICCAT, 9 (1): 152 - 168.

HASSANI, S. et B. STEQUERT, 1991 - Sexual maturity, spawning and fecundity of the yellowfin tuna (*Thunnus albacares*) of the Western Indian Ocean. Coll. Vol. Work Doc, IPTP, TWS/90/68:91 - 107.

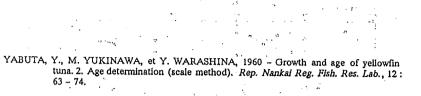
HUANG, C.C., L. SUN et R.T. YANG, 1973 - Age, growth and population structure of Indian yellowfin tuna. J. Fish. Soc. Taiwan 2 : 16 - 30 (Note consulted in original).

MARCILLE, J., et B. STEQUERT, 1976 - Etude préliminaire de la croissance du listao (Katsuwonus pelamis) dans l'ouest de l'océan Indien. Cah. ORSTOM (Sér. Océanogr.), 14 (2): 139 - 51.

MARSAC, F., et G. LABLACHE, 1985 - Preliminary study of the growth of yellowfin estimated from purse seine data in the Western Indian Ocean. Coll. Vol. Work Doc, IPTP, TWS/85/22:91 - 110.

- UCHIYAMA, J.H., et P. STRUHSAKER, 1981 Age and growth of skipjack tuna, Katsuwonus pelamis, and yellowfin tuna, Thunnus albacares, as indicated by daily growth increments of sagittae. Fish. Bull., 79: 151 – 162.
- WANG, C.H. et S. TANAKA, 1986 Development of a multi-cohort analysis method and its application to the Indian Ocean yellowfin tuna. Coll. Vol. Work Doc., IPTP, TWS/86/33: 44 - 57.
- WILD, A., 1986 Growth of yellowfin tuna, *Thunnus albacares*, in the eastern Pacific Ocean based on otolith increments. IATTC Bull, 18: 423 479.

(1) A start of the second start of the seco



YAMANAKA, K.L., 1988 - Estimates of age, growth and spawning of yellowfin tuna in the Philippines as determined from the examination of increments on sagittal otoliths. 39eme Conf. - Thoniere de l'IATTC, 16 au 18/05/1988, Lake Arrowhead, Californie.

. . . .





		• • • •	1 a 1 a 1 a 1 a 1 a 1	148 A 1 A	• .	211 71
		÷ 7				
. 1	• •					
			- - -		· · ·	ه
				· · · ·	i .tt,	:.

n de la companya de la comp

~ *

231--

n naman kana na fan a para an Antanan ang kanan ka Antanan kanan k An

			•			
4	ē S	\$ ²⁵				
1 1 1			,			
	•.					

Table	1 - Key	between	age (mo	onth), fo	rk length (cm)
					yellowfin tuna	
1.1.1.1.	•	÷ .				

		· •	۹.,								-	
	۱											
	3		<u></u>									
	1			5	,							
 •			-				•	•	·			

n i	Age	Length (cm)	Weight (Kg)
	6 9 12 18 20	44 48 53 62 66	1.8 2.3 3.0 4.6 5.5 $ $
	24 ** 30 36 42 48 60 72 84	81 106 125 138 148 160 166 170	10.3 23.3 38.5 52.0 64.3 81.5 91.2 98.1

..... + the birth date is set to January 15 th;

+ the growth from 6 to 20 months is estimated by the apparent progression of the modes;

• the growth from 21 months is calculated by the VBGF with the following parameters :

L- = 173.1 cm K = 0.65 to = 1.03 an (i.e. 12,40 months)

+ the length-weight relationships is from Hallier (manuscript).



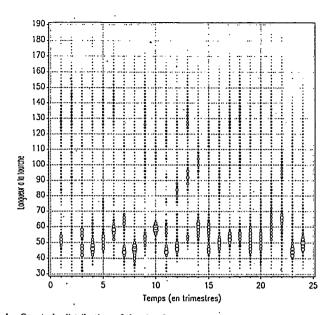


Fig. 1 – Quarterly distribution of the size frequencies of yellowfin tuna caught by the French purse seiners in the Western Indian Ocean.

The frequency of each size class is proportionnal to the area of the circles (from Sabadach, manuscript)

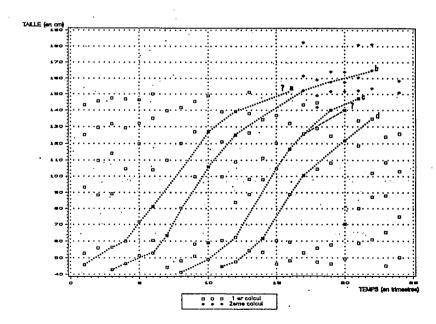
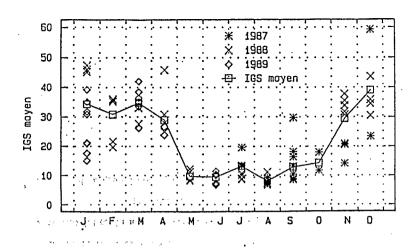
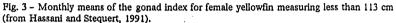
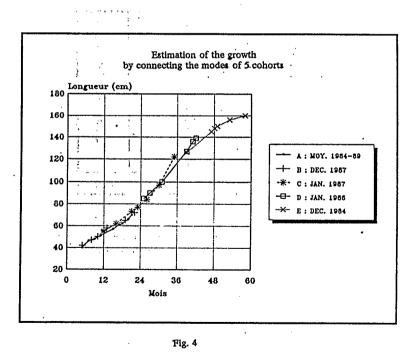


Fig. 2 - Quaterly distribution of modes estimated by SAS package from 1985 to 1989 and connection of some cohorts (from Sabadach, manuscript).

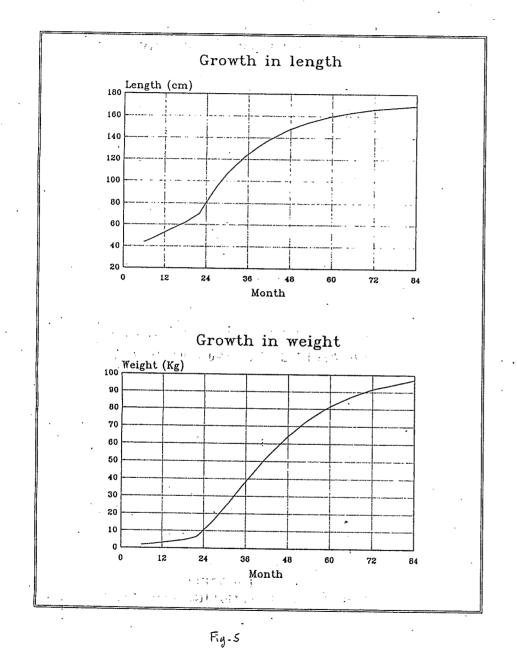






The cohort A is a pseudo-cohort obtained by combining the yars 1984 to 1989, for ages less than 21 months.

in. A



//// Type c // Post After And // Post After After

To 12 The second s

A. Arguna F. Same and A. Sa

(b) proposition of the second se second sec second sec

An and a state of the state of

· ·

39



INDO-PACIFIC TUNA DEVELOPMENT AND MANAGEMENT PROGRAMME



COLLECTIVE VOLUME OF WORKING DOCUMENTS

Vol. 6

PRESENTED AT THE WORKSHOP ON STOCK ASSESSMENT OF YELLOWFIN TUNA IN THE INDIAN OCEAN, 7 12, OCTOBER, 1991 COLOMBO, SRI LANKA

December, 1991

Executing Agency: FOOD AND AGRICULTURE ORGANIZATION OF THE UNITED NATIONS (FAO)

Funding Agencies: UNITED NATIONS DEVELOPMENT PROGRAMME (UNDP):PARTICIPATING COUNTRIES AND EEC